New York University Leonard N. Stern School of Business Salomon Center

Report on

Defaults & Returns on High Yield Bonds: Analysis Through September 30, 2002

By

Edward I. Altman And Gaurav Bana

October 2002

Defaults & Returns on High Yield Bonds: Analysis Through September 30, 2002

by

Edward I. Altman

and

Gaurav Bana

October 2002

Dr. Altman is the Max L. Heine Professor of Finance and Vice Director of the NYU Salomon Center, Leonard N. Stern School of Business. Mr. Bana is a Research Associate at the NYU Salomon Center.

Altman Report on Defaults and Returns on High Yield Bonds: Analysis Through September 30, 2002

- Nine months 2002 defaults reached a record level of \$83.1 billion, easily topping last year's previous record level. The dollar weighted default rate through Q3 2002 was also a record 11.0% and the last four quarters rate reached as much as 15.0%.
- Third quarter defaults of almost \$38 billion were paced by WorldCom's \$28 plus billion default. The third quarter default rate was 4.95%. If one does not include WorldCom, however, the rate drops to 1.2%.
- The first three quarters default loss rate was 8.74%, unadjusted for fallen angel defaults and 7.76% after adjusting for the nine fallen angel defaults so far this year. The average recovery rate was 24.59% (unadjusted for fallen angels) and 31.57% (adjusted).
- The high yield bond market returned -9.30 for the first three quarters, resulting in a return spread versus US Treasuries of -24.70% - which will be a record annual negative level if there is no change in the fourth quarter.
- We believe that default rates peaked in Q3 2002 and the drop in default rates will result in increased returns for high yield bonds in the near future.

This report was written by Professor Edward I. Altman, Max L. Heine Professor of Finance at the Leonard Stern School of Business, NYU, and a consultant to Salomon Smith Barney. Dr. Altman acknowledges the assistance and data sources from Wilson Miranda, Gabriella Petrucci and Sau Man Kam of SSB, Moody's, S&P and New Generation Research, and Gaurav Bana and Lourdes C. Tanglao of the NYU Salomon Center.

Executive Summary

The third-quarter 2002 default rate for high yield bonds was 4.95%, based on \$37.48 billion of defaults. The quarterly default rate is the highest in history, surpassing the first quarter of 1991 rate of 4.80%. One massive default, WorldCom, accounted for \$28.30 billion of defaults (76%). Without WorldCom, the third quarter default rate would have only been 1.2%.

The dollar weighted default rate for the first three quarters has already broken the record for a single calendar year reaching 10.98%. And, the latest four-quarters' default rate of 15.01% has also set a record. Again, WorldCom's huge default contributed about 4% of this record total. The persistently high default rate through the third quarter has resulted in a near record yield spread of 10.10% -- second only to 1990's 10.50%. The current yield spread is more than 5% above the historical average. We believe the default rate has peaked in Q3-2002 and depending on the size of the decline, we believe the huge yield spread could reflect an over-sold market.

Counting WorldCom (\$46.0 billion in liabilities), there were more than \$197 billion in liabilities of firms which filed for Chapter 11 protection through the third quarter and 26 firms had liabilities greater than \$1 billion. The count was 22 firms through the first-half of the year, so the third-quarter number was "only" four, including WorldCom. There were 39 of such firms in 2001 - - a record year.

Defaults and Default Rates

The dollar weighted default rate for high yield corporate bonds was 10.98% in the first three quarters of 2002, based on \$83.09 billion of defaults (see Appendix A and Figure 1). The third quarter amount of \$37.5 billion topped any quarter in our entire history of high yield bond compilations and the default rate is already the highest for any particular calendar year. The dollar amount of defaults in the first three quarters of this year dwarfs even last year's record levels. The third-quarter default rate was 4.95%, breaking the one-quarter record from the first quarter of 1991 (Figure 2 and Appendix B). The latest four-quarter default rate rose to 15.01%, also a record. Keep in mind that our default rate calculation is based on dollar amounts. By comparison, S&P's three quarter, US speculative grade default rate based on number of issuers is only 6.11% and their 12-month rolling rate is 8.93%. Moody's 12-month rate was 9.23% (Appendix B), based on percentage of issuers but their rate based on amount outstanding was 18.25% - - perhaps the largest differential ever between their issuer versus amount outstanding rates.

The third quarter's record amount and rate was due primarily to WorldCom's massive default of over \$28 billion (over \$1 billion of WorldCom's debt could not be priced). Without WorldCom, the year-to-date rate drops by almost 4% to 7.2% and the third quarter's rate would have been only 1.2%. So, this huge single default, arguably not as relevant to high yield investors as to distressed or investment grade investors, should be viewed with some skepticism. Please note that our population base rises to \$757 billion as of mid-year, which is the base amount for Q3 and year-to-date default rate calculations. The increase in size from year-end 2001 was primarily due to a huge amount of fallen angels, led by WorldCom.

There were 288 defaulting issues from 92 companies in the three quarters of this year's compilation, up from 201 issues and 61 companies through the first six months. The enormous third quarter amount of \$37.5 billion was derived from about the same number of issues (87) and companies (31) as in the first and second quarters of 2002, resulting in a higher average default amount per issue (\$431 million) and average per firm (\$1.2 billion). The largest "contributors" to our three quarter default statistics were Adelphia, Century, Conseco, Global Crossing, Kmart, Nextel International, NTL, Teleglobe, United International Holdings, United Pan-Europe Communications, U.S. Airways, Williams Communications, and, of course, WorldCom (Appendix A).

About 57% of the high yield default dollars were from telecom companies. These 19 companies were only 21% of the number of defaulting firms. The average size of these telecom defaults (\$2.49 billion) was considerably greater than the average of the remainder of our 2002 defaulting population. Again, WorldCom skews the data.

Defaults Rates and Economic Activity

Figure 3 shows the relationship between high yield bond market default rates and recession periods in the US economy. In the last two recessions, we saw default rates rise from relatively low levels several years before the recession started. But in all five recessions in our 30-year sample period, default rates peaked at the end of the recession or shortly after the recession ended. In the current period, we are told that the recession started in the second quarter of 2001 and probably ended sometime in early 2002. If this is the case, then our default rate (four quarter moving average) continued to rise after the end of the recession and the remaining key question is "has it peaked?" The answer probably is yes. It probably peaked in the third quarter if we include the enormous \$30 billion debt of WorldCom. Without WorldCom, it is

possible that the peak occurred in the second quarter, although recent reports about a softening in the economy makes us hesitant to predict this with great confidence.

Bankruptcies Trend

The trend in large corporate bankruptcies has continued without pause from the record levels of 2001 when 39 companies with <u>liabilities</u> greater than \$1 billion filed under Chapter 11. The total for 2001 liabilities was \$230 billion (Figure 4). In the first three quarters of 2002, 26 additional billion-dollar liabilities companies filed bringing the total to 65 in less than the two years (since January, 2001). Total liabilities in the first nine months of 2002 were already \$197 billion, slightly above the record pace of 2001 - - these include filings with at least \$100 million in liabilities (Appendix C). Of these 26 large bankruptcies, 11 were telecom companies. Note that several of these telecom bankruptcies actually defaulted in 2001 (XO, McLeod, Metromedia Fiber, and Globalstar) and are not listed in Appendix A. In Figure 4, please also note that the 2002 totals are only for nine months.

Industry Defaults

Industry sector defaults in the first three quarters of 2002 continued to show the large incidence of Telecom and other communication issuers (22 of 92 firms) - 24% of defaulting issuers (Figure 5). Cable communication providers had three entries (Appendix D), Energy and Transportation had five, Leisure/Entertainment had four, and Retailing also had three defaults (five if we include restaurants). Among the general and miscellaneous industry sectors, textiles had four defaults, glass products had three, mining had three, and paper and paper board had three defaults.

Defaults by Age

Results from three quarters of 2002 show that about 35% of the issues defaulted within 36 months of issuance (see Figure 6). This is considerably lower than the historical average (49%, see Figure 7). A major reason is the Kmart default, with 52 issues, 49 of which had seven-year plus post-issuance default. By the 48-month mark, the proportion rises to 53% with Kmart and 62% without Kmart. The four-year or less average for the period 1989-2002 is higher at 65%.

The so-called "bad cohort" of 1996-1998 does show some evidence of dissipating with respect to subsequent defaults in 2002. Issuance for 1996 is associated with the six years from issuance proportion in 2002 (6.60%) vs. the historical average of 7.00% (rounded). The fourth-year rate (1998 cohort) and the fifth-year rate (1997 cohort), however, still show higher proportions of defaults in 2002 (when we exclude Kmart) - 21% vs. 16% and 17% vs. 12%, respectively. So, it is still too early to conclude that the so-called "bad cohorts" caused by the benign credit cycle have run their course.

Fallen Angel Defaults

With the heightened interest and incidence of fallen angels, we again focus on this original investment grade population that default. In 2002 alone, more than \$125 billion of original issue high-grade bonds were downgraded (about one-quarter are WorldCom bonds, downgraded in May) and about \$7.5 billion were upgraded. This net downgrade figure helped swell the size of the high yield bond population to \$757 billion as of June 30, our population base for calculating Q3 and annual default rates. New issues through September 30 were about \$50.5 billion.

Figure 8 indicates that defaults that were originally rated investment grade ("broken fallen angels") accounted for 41% (118) of the total number of defaulting issues in 2002. This data includes 52 Kmart and 32 WorldCom fallen angels. Without Kmart, we observe that just 20% of the issues were original issue investment grade. So, the actual incidence of fallen angel issue defaults is slightly below the average of 23% for the period 1971-2002, if we exclude Kmart.

In terms of the number of defaulting companies, rather than issues, there were nine fallen angel defaults (Conseco, Covanta, AT&T Canada, Global Crossing, Kmart, NRG Energy, Teleglobe, U.S. Airways and WorldCom). These comprised about 10% of defaulting companies. But, the dollar proportion of fallen angel defaults was much greater (39%), reflecting the profound impact of fallen angels on default rates and, to be sure, the reverse is now true as well

Default Losses and Recoveries

The unadjusted weighted average recovery rate on defaults for the first nine months of 2002 registered 24.6% (see Figures 9 and 10). This figure is based on 276 observations so far this year, where the recovery rate is taken from bid price levels just after default. This figure is not adjusted for fallen angel defaults. Fallen angels accounted for about 39% in dollar amount of defaults in the first three quarters of 2002 and 41% of the total defaulted issues. We observe that the weighted average price just after default of our fallen angel default sample, including WorldCom, in 2002 is \$17.20. When compared to the weighted average price at downgrade (\$46.35), the weighted average fallen angel default recovery rate is 37.11%. This was a bit greater than the average original issue high yield default's recovery (30.91%), but below our average recovery for fallen angel defaults over the period 1982-2001 (see our 2001 Annual Report, January 23, 2002). Combining these fallen angel issues with the remaining defaults, our

revised 2002 nine-months average recovery rate and loss rates are 33.51% and 7.76% (nine months) respectively.

Figure 11 shows the breakdown of average recoveries by seniority unadjusted for fallen angels. The senior secured category registered a weighted average recovery of 49.04%. All other categories showed average recoveries in the 25-33% range. Once again, there were no junior subordinated defaults. Our discount bond category reflects accreted values as the relevant investment amount.

Predicting Recovery Rates

As we discussed in several of our previous reports, one can explain up to 60% of the variation in recovery rates on defaulted high yield bonds by simply knowing or estimating default rates. Indeed, expected default rates for 2002 based on (a) the simple linear model, ¹ (b) a power function model, ² and (c) a log-linear function, ³ assuming an 11%, 12% or 13% default rate (BDR) as follows:

<u>BDR</u>	$BRR^{(a)}$	$BRR^{(b)}$	$BRR^{(c)}$
11%	22.1%	21.7%	25.5%
12%	19.5%	21.1%	24.6%
13%	16.9%	20.7%	23.6%

where: BRR = Expected Bond Recovery Rate

As shown in Figure 9, BRR is 24.6% so far with an 11% BDR. If the default rate rises to say, 13% by year's end, the linear prediction changes to 16.9%, the power function prediction to 20.7%, and the log-linear model's prediction to 23.6%. See Altman, Brady, Resti and Sironi,

 2 BRR = 52.7 (BDR) $^{-0.2834}$

 3 BRR = 52.332 –11.181 Ln (BDR)

 $^{^{1}}$ BRR = 50.9 – 2.617 (BDR)

(2002) -- "The Link Between Default and Recovery Rates," NYU Salomon Center Working Paper #S-02-9, for these and other similar specifications.

Telecom Recovery Rates

Figure 12 continues our update of recovery rates in the telecom and other communication/e-commerce sector from 1996 through the third quarter of 2002. These companies (almost all telecoms and cable companies of late) and their defaulting issues continue to suffer considerable defaults and correspondingly low recovery rates. Of the 11 issuers in 2002 (primarily Global Crossing, Nextel International, Williams Communications, NTL, KPN Qwest and WorldCom), the weighted average recovery rate registered just 11.64% (see Panel B of Figure 12). This is the lowest for any year in our compilations and reduced the overall adjusted recovery rate in 2002 (see Figure 9).

Should We Include WorldCom?

We again include a discussion of the massive WorldCom default due to its size and unique relevance to the high yield bond market. On July 20, 2002, WorldCom Corporation filed for bankruptcy under Chapter 11 of the Bankruptcy Code, after missing its interest payments on various bond issues on July 15. WorldCom's almost \$30 billion in bonds outstanding had been downgraded by Moody's on May 9 of this year. Technically, we should include all of its staggering amount of bonds in our high yield default statistics since it was part of the high yield population as of June 30 -- the population date of reference for calculating third-quarter and annual default rates. Also, all of the high yield indexes that we are familiar with included WorldCom prior to its default. But, such an outlier event will obviously impact our default numbers and rates. Indeed, at \$28.3 billion, WorldCom's default was 31 times larger than the average company default (\$903 million with WorldCom) and more than 8.5 standard deviations

(one standard deviation = \$3.3 billion) greater than the average. Without WorldCom, the average issuers' default was \$602 million with a standard deviation of \$1.4 billion. Arguably, WorldCom is also the largest Chapter 11 filing ever, with approximately \$46 billion in liabilities (Enron's liabilities, including its off-balance sheet obligations, is over \$60 billion, although its filing only indicated about \$31 billion). And, WorldCom's "reported" assets were over \$100 billion. This figure is meaningless, however, in terms of its economic value (possibly less than 15% of reported assets)

While our criteria for including a defaulted issue was whether it was part of our high yield population as of June 30th, and WorldCom meets this test, another factor that is perhaps more relevant to the high yield bond market, is whether investors had purchased WorldCom prior to its default. According to most observers this was not the case, since the WorldCom bonds traded like distressed debt prior to and after the downgrade and was held or purchased by investment grade and distressed debt specialists.⁴ The latter group "bet" on the likelihood that WorldCom's bonds, many of which sold in the low 40's and some short-term bonds in the 70's before and after being downgraded, would not default and the upside potential was attractive to many. Indeed, our own Z and Z"-Score models had WorldCom Corporation looking like a single B+, or at worst a CCC+, rated company as of the end of the first quarter of this year (see our paper "Corporate Distress Prediction Models in a Basel II Environment," Salomon Smith Barney, High Yield Research Report, September 24, 2002).

When we add WorldCom's \$28.3 billion in bonds to our default totals, our default rate for three quarters of the year jumps to 11.0%, solidifying 2002's highest default year status. For reasons mainly related to WorldCom's outlier size, its technical high yield classification and its

⁴ Some observers, however, have noted that some high yield investor did purchase WorldCom to have a portfolio more in-line with the revised high yield Index composition.

investor base, we will report default statistics both with and without this enormous default. Actually, Texaco's 1987 default had a greater influence (4.44%) on that year's default rate than will WorldCom's 2002 influence - - which was about 3.8% and will narrow somewhat by yearend.

Distressed and Defaulted Debt Proportions

The distressed debt proportion of the high yield plus defaulted debt population increased to about 26% as of September 30 compared to 20% and 17% as of June 30 and March 31, 2002, respectively. WorldCom's influence is no longer a part of this increase since it entered the high yield database in May but was deleted after its default. We estimate that the face value size of the defaulted and distressed, public and private debt markets reached a record \$885 billion as of September 30 with about \$163 billion of defaulted bonds outstanding (December 31, 2001 defaults, plus year-to-date 2002 defaults, minus emergences from bankruptcies, including liquidation) and \$206 billion in distressed debt. The size of the high yield plus defaulted bond markets shot-up to almost \$800 billion. Defaulted debt, therefore, accounted for more than 20% of this total and distressed debt almost 26% (see Figure 13).

Figure 14 shows our estimates for the size of the defaulted and distressed, public and private debt markets as of September 30, 2002 and as of the end of 2001. The face value of these two enormous segments of the corporate debt universe jumps to about \$885 billion and the market value to about \$488 billion - - the largest amounts and proportions since we started following these markets in 1990 (Figure 15). This increase is observed despite our lowering of the private/public debt ratio to 1.40 from 1.65 in our earlier 2001 estimate. The new estimate is based on an updated study of more than 150 recent corporate defaulting companies' balance

sheets as of the statement closest to the default date. Perhaps even this lower 1.40 ratio is too high since WorldCom has a much lower ratio and is now part of our relevant universe.

Returns, Yields and Spreads

The considerably higher distressed proportion is consistent with the increase in the high yield average yield spread over 10-year Treasuries, which rose to 10.10% as of September 30 (Figure 16) from 8.80% as of June 30 and 6.44% just six months ago. This enormous swing of 466 bp. in two quarters reflects the increase in actual default rates and investor concern for continued high rates of default and, in general, high uncertainty as well as the decrease in 10-year Treasury rates. We continue to use the yield-to-maturity as our benchmark promised yield.

The return on high yield bonds also plummeted in the third quarter, reaching -9.30% and a spread compared to Treasuries of -24.60%. This is the highest negative return spread since we have been compiling these statistics from 1978. If the negative return spread remains at or near this level by the end of the year, the average annual return spread from 1978-2002 will fall to below 1.0% per year from 1.88% over the 1978-2001 period. The average annual yield spread for high yield bonds (last column of Figure 16) will increase to above 5.0% if conditions remain unchanged by year's end. As of October 21, the yield spread increased to 10.24% but the return spread decreased to -21.59% due to the T-Bond's fall in return by almost 400 bp.

The current yield spread of 10.10% is almost the highest on record, second only to 10.50% as of the end of 1990. Recall that the yield spread dropped considerably in 1991 to 5.86% one year later as default rates also dropped from 10.3% to 3.4% (Figure 1) and returns soared in 1991 to more than 43% (Figure 16). Due to a soft economy and problems in some industrial sectors going forward, e.g., power companies, public utilities and airlines, we do not expect defaults to drop to such a low level over the next 12 months. We are fairly confident,

however, that they have peaked this quarter and will begin to decline shortly and possibly considerably.

HISTORICAL DEFAULT RATES - STRAIGHT BONDS ONLY EXCLUDING DEFAULTED ISSUES FROM PAR VALUE OUTSTANDING 1971 - Q3 2002 (\$ MILLIONS)

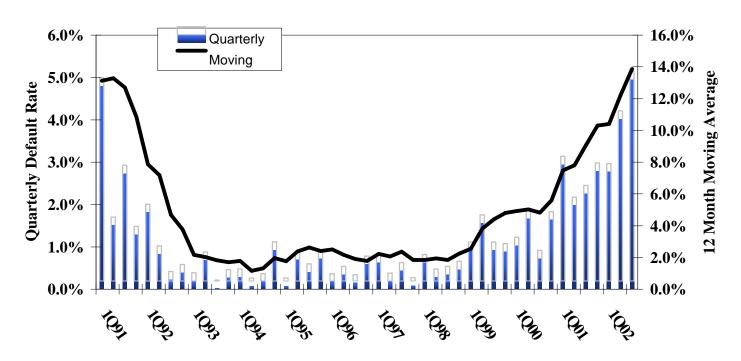
	PAR VALUE	PAR VALUE	DEFAULT	
YEAR	OUTSTANDING (a)	DEFAULTS	RATES	
Q3 2002	\$757,000	\$83,086	10.976%	
2001	\$649,000	\$63,609	9.801%	
2000	\$597,200	\$30,295	5.073%	
1999	\$567,400	\$23,532	4.147%	
1998	\$465,500	\$7,464	1.603%	
1997	\$335,400	\$4,200	1.252%	
1996	\$271,000	\$3,336	1.231%	
1995	\$240,000	\$4,551	1.896%	
1994	\$235,000	\$3,418	1.454%	
1993	\$206,907	\$2,287	1.105%	
1992	\$163,000	\$5,545	3.402%	
1991	\$183,600	\$18,862	10.273%	
1990	\$181,000	\$18,354	10.140%	
1989	\$189,258	\$8,110	4.285%	
1988	\$148,187	\$3,944	2.662%	
1987	\$129,557	\$7,486	5.778%	
1986	\$90,243	\$3,156	3.497%	
1985	\$58,088	\$992	1.708%	
1984	\$40,939	\$344	0.840%	
1983	\$27,492	\$301	1.095%	
1982	\$18,109	\$577	3.186%	
1981	\$17,115	\$27	0.158%	
1980	\$14,935	\$224	1.500%	
1979	\$10,356	\$20	0.193%	
1978	\$8,946	\$119	1.330%	
1977	\$8,157	\$381	4.671%	
1976	\$7,735	\$30	0.388%	
1975	\$7,471	\$204	2.731%	
1974	\$10,894	\$123	1.129%	
1973	\$7,824	\$49	0.626%	
1972	\$6,928	\$193	2.786%	
1971	\$6,602	\$82	1.242%	Standard
				Deviation
ARITHMETIC AVERAGE	E DEFAULT RATE	1971 TO 2001	2.941%	2.746%
		1978 TO 2001	3.234%	2.963%
		1985 TO 2001	4.077%	3.096%
WEIGHTED AVERAGE	DEFAULT RATE (b)	1971 TO 2001	4.319%	3.204%
	- (-)	1978 TO 2001	4.347%	3.208%
		1985 TO 2001	4.440%	3.204%
MEDIAN ANNUAL DEFA	AULT RATE	1971 TO 2001	1.708%	
MEDIAN ANNUAL DEFE	WEI MAIE	1//1 10 2001	1.700/0	

Source: Authors' Compilations and Salomon Smith Barney Estimates

 $[\]frac{\textbf{Notes}}{(a) \ \text{As of mid-year.}}$

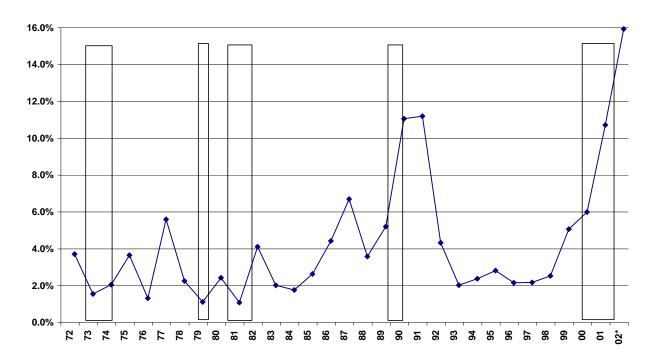
⁽b) Weighted by par value of amount outstanding for each year.

QUARTERLY DEFAULT RATE AND 12-MONTH MOVING AVERAGE 1991-2002 Q3



Source: Authors' Compilations and Salomon Smith Barney Estimates

HISTORICAL DEFAULT RATES AND RECESSION PERIODS IN THE US HIGH YIELD BOND MARKET 1972 - Q3 2002

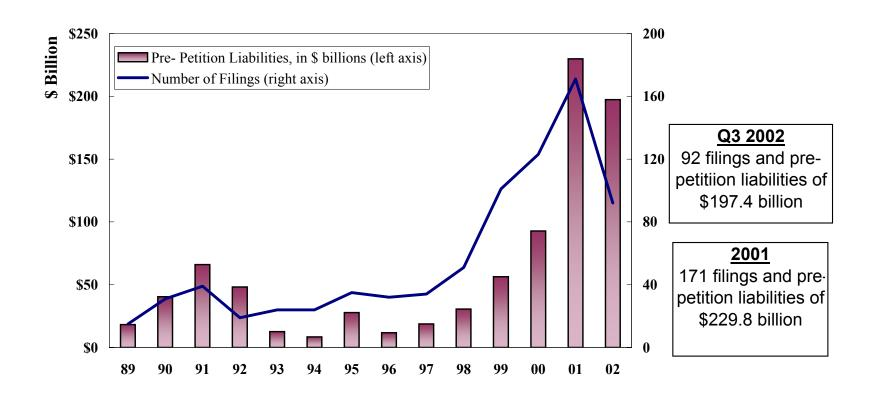


* 12 months moving average as of September 30, 2002 $\textbf{Periods of Recession: 11/73 - 3/75, 1/80 - 7/80, 7/81 - 11/82, 7/90 - 3/91, 4/01 - 12/01\ (?) }$

Source: Figure 1 & Nat'l Bureau of Economic Research Data

FIGURE 4

TOTAL LIABILITIES OF PUBLIC COMPANIES FILING FOR CHAPTER 11 PROTECTION 1989-2002 YTD*



Note: 9/30/2002 only. Minimum \$100 million in liabilities Source: NYU Salomon Center Bankrupcty Filings Database

Source: Appendix C

FIGURE 5 CORPORATE BOND DEFAULTS BY INDUSTRY (NUMBER OF COMPANIES)

INDUSTRY	<u>1970-82</u>	<u>1983</u>	<u>1984</u>	<u>1985</u>	<u>1986</u>	<u>1987</u>	<u>1988</u>	<u>1989</u>	<u>1990</u>	<u>1991</u>	<u>1992</u>	<u>1993</u>	<u>1994</u>	<u>1995</u>	<u>1996</u>	<u>1997</u>	<u>1998</u>	<u>1999</u>	<u>2000</u>	<u>2001</u>	<u>2002</u>	Total
Auto/Motor Carrier	3							3	3					1				1			1	12
Conglomerates	0					1	3	1	1	3	3			-				-	1		-	13
Energy	3	3	5	7	12	2	4			4	2	3		1			1	13	1		6	67
Financial Services	4	1	1	1			4	11	7	14	3	2	1	2	1	2	6	1	6	4	1	72
Leisure/Entertainment	0					2	4	4	8	2	4	3	4	3	1	5	5	8	9	6	5	73
General Manufacturing	9	1	1	2	6	3	3	1	5	8	8	7	3	8	6	7	6	16	23	43	21	187
Health Care	0					1	2		2	1	1	1		2			2	8	6	3	3	32
Miscellaneous Industries	3	1	2	6	3	1			4	4	3	1	1	1		3	3	16	34	38	21	145
Real Estate/Construction	7		1	1		1	1	3	7	5	1			2	1	2	1	4	6	4	1	48
REIT	11	1									1										1	14
Retailing	6	1					1	2	6	15	6	4	5	6	3	6	6	12	7	12	4	102
Communications	7	2	2	1	1	3	1		3	4	1	1	3	2	2	1	6	11	8	39	22	120
Transportation (non auto)	4	2		1	1			1	1	2			2			2	1	8	5	7	6	43
Utilities						1	1				1				1	1			1		-	6
Total	57	12	12	19	23	15	24	26	47	62	34	22	19	28	15	29	37	98	107	156	92	934

Source: Author's compilations

FIGURE 6

PERCENTAGE DEFAULTS BY YEAR FROM ISSUANCE 2002 - Q3

	To	tal	Total exclu	ding Kmart
<u>Time</u>	# of Issues	Percentage	# of Issues	Percentage
1st Year	17	5.90%	15	6%
2nd Year	39	13.54%	38	16%
3rd Year	46	15.97%	46	19%
4th Year	50	17.36%	50	21%
5th Year	40	13.89%	40	17%
6th Year	19	6.60%	19	8%
7th Year	8	2.78%	4	2%
8th Year	7	2.43%	5	2%
9th Year	10	3.47%	8	3%
10th (+) Year	52	18.06%	11	5%
Total	288	100.00%	236	100%

Source: Authors' Compilations

FIGURE 7

DISTRIBUTION OF YEARS TO DEFAULT FROM ORIGINAL ISSUANCE DATE
(By Year of Default)
(1989 - 2002 Q3)

Years to	1	989	1	990	1	991	1	992	1993	3/1994	19	995	1	996
Default	No. of	% of	No. of	% of	No. of	% of	No. of	% of	No. of	% of	No. of	% of	No. of	% of
	Issues	Total	Issues	Total	Issues	Total	Issues	Total	Issues	Total	Issues	Total	Issues	Total
1	4	6	3	3	0	0	0	0	3	8	1	3	2	8
2	12	18	25	23	18	13	0	0	6	16	9	28	3	13
3	15	23	23	21	26	19	7	13	5	14	7	22	3	13
4	13	20	18	17	29	21	10	19	2	5	3	9	8	33
5	1	2	23	21	35	26	8	15	4	11	1	3	1	4
6	7	11	5	5	10	7	12	22	8	22	2	6	5	21
7	7	11	5	5	4	3	5	9	7	19	2	6	0	0
8	2	3	4	4	10	7	4	7	0	0	2	6	0	0
9	1	2	1	1	3	2	0	0	0	0	4	13	0	0
10	3	5	1	1	2	1	8	15	2	5	1	3	2	8
Total	65	100	108	100	137	100	54	100	37	100	32	100	24	100
Years to	1	997	1	998	1	999	2	000	2	001	200	2-Q3	1989-	2002 H1
Default	No. of	% of	No. of	% of	No. of	% of	No. of	% of	No. of	% of	No. of	% of	No. of	% of
	Issues	Total	Issues	Total	Issues	Total	Issues	Total	Issues	Total	Issues	Total	Issues	Total
1	5	20	2	6	32	26	19	10	40	12	17	6	128	9
1 2	5 4	20 16	2 5	6 15	32 37	26 30	19 51	10 28	40 69	12 21	17 39	6 14	128 278	9 19
														9 19 21
2	4	16	5	15	37	30	51	28	69	21	39	14	278	19
2 3	4 4	16 16	5 10	15 30	37 15	30 12	51 56	28 31	69 87	21 26	39 46	14 16	278 304	19 21
2 3 4	4 4 9	16 16 36	5 10 3	15 30 9	37 15 14	30 12 11	51 56 14	28 31 8	69 87 65	21 26 19	39 46 50	14 16 17	278 304 238	19 21 16
2 3 4 5	4 4 9 3	16 16 36 12	5 10 3 10	15 30 9 30	37 15 14 7	30 12 11 6	51 56 14 13	28 31 8 7	69 87 65 27	21 26 19 8	39 46 50 40	14 16 17 14	278 304 238 173	19 21 16 12
2 3 4 5 6	4 4 9 3 0	16 16 36 12 0	5 10 3 10 2	15 30 9 30 6	37 15 14 7 8	30 12 11 6 6	51 56 14 13 5	28 31 8 7 3	69 87 65 27 14	21 26 19 8 4	39 46 50 40 19	14 16 17 14 7	278 304 238 173 97	19 21 16 12 7
2 3 4 5 6 7	4 4 9 3 0	16 16 36 12 0	5 10 3 10 2 1	15 30 9 30 6 3	37 15 14 7 8 10	30 12 11 6 6 8	51 56 14 13 5	28 31 8 7 3 7	69 87 65 27 14 21	21 26 19 8 4 6	39 46 50 40 19 8	14 16 17 14 7 3	278 304 238 173 97 82	19 21 16 12 7 6
2 3 4 5 6 7 8	4 4 9 3 0 0	16 16 36 12 0 0	5 10 3 10 2 1	15 30 9 30 6 3 0	37 15 14 7 8 10 2	30 12 11 6 6 8 2	51 56 14 13 5 12 4	28 31 8 7 3 7 2	69 87 65 27 14 21 5	21 26 19 8 4 6	39 46 50 40 19 8 7	14 16 17 14 7 3	278 304 238 173 97 82 40	19 21 16 12 7 6 3

Source: Authors' Compilations

FIGURE 8

DEFAULTS BY ORIGINAL RATING (INVESTMENT GRADE VS. NON-INVESTMENT GRADE)

Bv Year

		By Ye	ear
	Defaulted	% Originally Rated	% Originally Rated Non-Investment
	Issues*	Investment Grade	Grade
2002 Q3	241	41%	59%
2001	258	14%	86%
2000	142	16%	84%
1999	87	13%	87%
1998	39	31%	69%
1997	20	0%	100%
1996	24	13%	88%
1995	29	10%	90%
1994	16	0%	100%
1993	24	0%	100%
1992	59	25%	75%
1991	163	27%	73%
1990	117	16%	84%
1989	66	18%	82%
1988	64	42%	58%
1987	31	39%	61%
1986	55	15%	85%
1985	26	4%	96%
1984	14	21%	79%
1983	7	43%	57 %
1982	20	55%	45%
1981	1	0%	100%
1980	4	25%	75%
1979	1	0%	100%
1978	1	100%	0%
1977	2	100%	0%
Total	1511	23%	77%

^{*} Where we could find an original rating from either S&P or Moody's. Source: Authors' Compilations from S&P and Moody's records.

FIGURE 9 2002 Q3 DEFAULT LOSS RATE

	Unadjusted for	Only Fallen	All except	Price Adjusted for
	Fallen Angels	Angels	Fallen Angels	Fallen Angels
BACKGROUND DATA				
AVERAGE DEFAULT RATE, 2002 Q3	10.976%	10.976%	10.976%	10.976%
AVERAGE PRICE AT DEFAULT (a)	24.591%	37.108%	30.914%	33.510%
AVERAGE LOSS OF PRINCIPAL	75.409%	62.892%	69.086%	66.490%
AVERAGE COUPON PAYMENT	8.438%	6.964%	9.410%	8.385%
DEFAULT LOSS COMPUTATION				
DEFAULT RATE	10.976%	10.976%	10.976%	10.976%
X LOSS OF PRINCIPAL	<u>75.409%</u>	<u>62.892%</u>	<u>69.086%</u>	<u>66.490%</u>
DEFAULT LOSS OF PRINCIPAL	8.277%	6.903%	7.583%	7.298%
DEFAULT RATE	10.976%	10.976%	10.976%	10.976%
X LOSS OF 1/2 COUPON	<u>4.219%</u>	<u>3.482%</u>	<u>4.705%</u>	4.192%
DEFAULT LOSS OF COUPON	0.463%	0.382%	0.516%	0.460%
DEFAULT LOSS OF PRINCIPAL AND COUPON	8.740%	7.285%	8.099%	7.758%

⁽a) If default date price is not available, end-of-month price is used. For fallen angels, Price at Default = Price at Default/ Price at Downgrade

Source: Author's Compilations and various dealer quotes.

FIGURE 10 DEFAULT RATES AND LOSSES (a) (1978 - 2002 Q3)

	PAR VALUE	PAR VALUE					
	OUTSTANDING (a)	OF DEFAULT	DEFAULT	WEIGHTED PRICE	WEIGHTED	DEFAULT	
YEAR	(\$ MMs)	(\$ MMs)	RATE (%)	AFTER DEFAULT	COUPON (%)	LOSS (%)	
Q3 2002	\$757,000	\$83,086	10.98%	24.6	8.44%	8.74%	(b)
2001	\$649,000	\$63,609	9.80%	25.5	9.18%	7.76%	
2000	\$597,200	\$30,295	5.07%	26.4	8.54%	3.95%	
1999	\$567,400	\$23,532	4.15%	27.9	10.55%	3.21%	
1998	\$465,500	\$7,464	1.60%	35.9	9.46%	1.10%	
1997	\$335,400	\$4,200	1.25%	54.2	11.87%	0.65%	
1996	\$271,000	\$3,336	1.23%	51.9	8.92%	0.65%	
1995	\$240,000	\$4,551	1.90%	40.6	11.83%	1.24%	
1994	\$235,000	\$3,418	1.45%	39.4	10.25%	0.96%	
1993	\$206,907	\$2,287	1.11%	56.6	12.98%	0.56%	
1992	\$163,000	\$5,545	3.40%	50.1	12.32%	1.91%	
1991	\$183,600	\$18,862	10.27%	36.0	11.59%	7.16%	
1990	\$181,000	\$18,354	10.14%	23.4	12.94%	8.42%	
1989	\$189,258	\$8,110	4.29%	38.3	13.40%	2.93%	
1988	\$148,187	\$3,944	2.66%	43.6	11.91%	1.66%	
1987	\$129,557	\$7,486	5.78%	75.9	12.07%	1.74%	
1986	\$90,243	\$3,156	3.50%	34.5	10.61%	2.48%	
1985	\$58,088	\$992	1.71%	45.9	13.69%	1.04%	
1984	\$40,939	\$344	0.84%	48.6	12.23%	0.48%	
1983	\$27,492	\$301	1.09%	55.7	10.11%	0.54%	
1982	\$18,109	\$577	3.19%	38.6	9.61%	2.11%	
1981	\$17,115	\$27	0.16%	72.0	15.75%	0.15%	
1980	\$14,935	\$224	1.50%	21.1	8.43%	1.25%	
1979	\$10,356	\$20	0.19%	31.0	10.63%	0.14%	
1978	\$8,946	\$119	1.33%	60.0	8.38%	0.59%	
ARITHME	TIC AVERAGE 1978-2	2001:	3.23%	\$43.	11.14%	2.19%	
WEIGHTE	D AVERAGE 1978-200	1:	4.35%			3.16%	

Notes

(a) Excludes defaulted issues.

(b) Default 1 loss rate adjusted for fallen angels is 7.758%

Source: Authors' Compilations

Source: Figure 1 and 9

FIGURE 11
WEIGHTED AVERAGE RECOVERY RATES ON DEFAULTED DEBT
BY SENIORITY PER \$100 FACE AMOUNT (1978 - 2002 YTD)

Default Year	Senio	r Secured	Senior	Unsecured	Senior	Subordinated	Subo	rdinated		ount and Coupon	All Sen	niorities
	No.	\$	No.	\$	No.	\$	No.	\$	No.	\$	No.	\$
2002 Q3	23	\$49.04	212	\$25.10	18	\$33.06	0	\$0.00	23	\$31.34	276	\$24.94
2001	9	\$40.95	187	\$28.84	48	\$18.37	0	\$0.00	37	\$15.05	281	\$25.48
2000	13	\$39.58	47	\$25.40	61	\$25.96	26	\$26.62	17	\$23.61	164	\$25.83
1999	14	\$26.90	60	\$42.54	40	\$23.56	2	\$13.88	11	\$17.30	127	\$31.14
1998	6	\$70.38	21	\$39.57	6	\$17.54	0	0.00	1	\$17.00	34	\$37.27
1997	4	\$74.90	12	\$70.94	6	\$31.89	1	\$60.00	2	\$19.00	25	\$53.89
1996	4	\$59.08	4	\$50.11	9	\$48.99	4	\$44.23	3	\$11.99	24	\$51.91
1995	5	\$44.64	9	\$50.50	17	\$39.01	1	\$20.00	1	\$17.50	33	\$41.77
1994	5	\$48.66	8	\$51.14	5	\$19.81	3	\$37.04	1	\$5.00	22	\$39.44
1993	2	\$55.75	7	\$33.38	10	\$51.50	9	\$28.38	4	\$31.75	32	\$38.83
1992	15	\$59.85	8	\$35.61	17	\$58.20	22	\$49.13	5	\$19.82	67	\$50.03
1991	4	\$44.12	69	\$55.84	37	\$31.91	38	\$24.30	9	\$27.89	157	\$40.67
1990	12	\$32.18	31	\$29.02	38	\$25.01	24	\$18.83	11	\$15.63	116	\$24.66
1989	9	\$82.69	16	\$53.70	21	\$19.60	30	\$23.95			76	\$35.97
1988	13	\$67.96	19	\$41.99	10	\$30.70	20	\$35.27			62	\$43.45
1987	4	\$90.68	17	\$72.02	6	\$56.24	4	\$35.25			31	\$66.63
1986	8	\$48.32	11	\$37.72	7	\$35.20	30	\$33.39			56	\$36.60
1985	2	\$74.25	3	\$34.81	7	\$36.18	15	\$41.45			27	\$41.78
1984	4	\$53.42	1	\$50.50	2	\$65.88	7	\$44.68			14	\$50.62
1983	1	\$71.00	3	\$67.72			4	\$41.79			8	\$55.17
1982			16	\$39.31			4	\$32.91			20	\$38.03
1981	1	\$72.00									1	\$72.00
1980		·	2	\$26.71			2	\$16.63			4	\$21.67
1979				·			1	\$31.00			1	\$31.00
1978			1	\$60.00				•			1	\$60.00
otal/Average	158	\$52.32	764	\$35.18	365	\$29.66	247	\$31.03	125	\$21.05	1659	\$33.16
1edian		\$ 55.75		\$41.99		\$31.91		\$31.00		\$17.50		\$39.44

Source: Authors' Compilations from Various Dealer Quotes

RECOVERY RATES FOR TELECOMMUNICATIONS AND E-COMMERCE INDUSTRIES*

			Issue	Default	Default
Issuer	Bond	Coupon	Size	Date	Price (\$)
@Track Communications	Guaranteed Senior Notes	13.750	125.00	2/15/2001	38.00
360Networks, Inc.	Senior Notes	12.500	175.00	6/15/2001	3.00
360Networks, Inc.	Senior Notes	12.000	500.00	6/28/2001	2.50
360Networks, Inc.	Senior Notes	13.000	600.00	6/28/2001	2.00
Advanced Radio Telecomm	Senior Notes	14.000	135.00	3/30/2001	15.00
Arch Wireless, Inc.	Senior Notes	9.500	125.00	5/23/2001	35.00
Arch Wireless, Inc.	Senior Discount Notes	10.875	164.16	5/23/2001	20.00
Arch Wireless, Inc.	Senior Notes	13.000	130.00	5/23/2001	21.00
Arch Wireless, Inc.	Senior Notes	13.750	147.00	5/23/2001	21.00
Arch Wireless, Inc.	Senior Notes	14.000	100.00	5/23/2001	35.00
BTI Telecom, Corp.	Senior Notes	10.500	250.00	10/12/2001	25.50
CAI Wireless Systems, Inc.	Senior Notes	12.000	12.00	7/30/1998	24.00
CAI Wireless Systems, Inc.	Senior Notes	12.250	275.00	7/30/1998	24.00
Call - Net Enterprises, Inc.	Senior Notes - Yankee	8.000	175.00	2/8/2001	38.00
Call - Net Enterprises, Inc.	Senior Notes - Yankee	9.375	450.00	2/8/2001	36.00
Call - Net Enterprises, Inc.	Senior Discount Notes - Yankee	NA	244.60	2/8/2001	32.60
Call - Net Enterprises, Inc.	Senior Discount Notes - Yankee	NA	282.40	2/8/2001	31.36
Call - Net Enterprises, Inc.	Senior Discount Notes - Yankee	NA	358.60	2/8/2001	31.61
CellNet Data Systems	Senior Discount Notes	NA	223.30	2/4/2000	12.63
CellNet Data Systems	Senior Discount Notes	NA	452.60	2/4/2000	17.34
Classic Cable, Inc.	Guaranteed Senior Notes	9.375	150.00	8/1/2001	46.00
Classic Cable, Inc.	Guaranteed Senior Notes	9.875	91.50	8/1/2001	45.00
Classic Cable, Inc.	Guaranteed Senior Notes	10.500	225.00	9/1/2001	52.00
Convergent Communications, Inc.	Senior Notes	13.000	160.00	4/19/2001	10.00
Covad Communications Group, Inc.	Senior Subordinated Notes	12.000	425.00	8/7/2001	19.00
Covad Communications Group, Inc.	Senior Notes	12.500	215.00	8/7/2001	24.00
Covad Communications Group, Inc.	Senior Discount Notes	NA	218.22	8/7/2001	16.37
Dolphin Telecom, PLC	Senior Discount Notes	NA	215.30	7/27/2001	2.00
Dolphin Telecom, PLC	Senior Discount Notes	NA	221.50	7/27/2001	1.00
e.spire Communications, Inc.	Senior Discount Notes	NA	305.80	3/22/2001	15.94
e.spire Communications, Inc.	Senior Notes	13.750	220.00	3/22/2001	30.00
e.spire Communications, Inc.	Senior Discount Notes	13.000	190.00	3/22/2001	25.00
e.spire Communications, Inc.	Senior Discount Notes	NA	119.70	3/22/2001	24.00
Energis PLC	Senior unsecured notes	9.75%	200.00	3/15/2002	NA
Exodus Communications, Inc.	Senior Notes	10.750	375.00	9/26/2001	13.00
Exodus Communications, Inc.	Senior Notes	11.250	275.00	9/26/2001	13.00
Exodus Communications, Inc.	Senior Notes	11.625	998.70	9/26/2001	13.00
Exodus Communications, Inc.	Senior Notes	11.625	1.30	9/26/2001	13.00
Flag Telecom Holdings, Ltd.	Senior Notes	8.250	426.60	4/12/2002	28.58
Flag Telecom Holdings, Ltd.	Senior Notes	8.250	3.40	4/12/2002	28.58
Flag Telecom Holdings, Ltd.	Senior Notes	11.675	300.00	4/12/2002	28.58
Focal Communications, Corp.	Senior Notes	11.875	275.00	10/31/2001	30.33

FIGURE 12

RECOVERY RATES FOR TELECOMMUNICATIONS AND E-COMMERCE INDUSTRIES*

Panel A: 1996 - 2002 Q3

2			Issue	Default	Default
Issuer	Bond	Coupon	Size	Date	Price (\$)
Focal Communications, Corp.	Senior Discount Notes	NA	235.20	10/31/2001	25.30
FWT, Inc.	Senior Subordinated Notes	9.875	105.00	4/16/1999	7.00
Galaxy Telecomm L.P.	Senior Subordinated Notes	12.375	120.00	9/28/2000	64.75
Geotek Communications, Inc.	Senior Discount Notes	NA	207.00	6/30/1998	17.00
Global Crossing, Ltd.	Notes	6.000	200.00	1/28/2002	15.00
Global Crossing, Ltd.	Notes	7.250	300.00	1/28/2002	11.00
Global Crossing, Ltd.	Guaranteed Senior Notes	8.700	998.12	1/28/2002	15.00
Global Crossing, Ltd.	Senior Notes	8.700	1.88	1/28/2002	15.00
Global Crossing, Ltd.	Notes	9.000	100.00	1/28/2002	15.00
Global Crossing, Ltd.	Guaranteed Senior Notes	9.125	900.00	1/28/2002	15.00
Global Crossing, Ltd.	Notes	9.300	20.00	1/28/2002	15.00
Global Crossing, Ltd.	Guaranteed Senior Notes	9.500	1099.40	1/28/2002	9.25
Global Crossing, Ltd.	Senior Notes	9.500	0.60	1/28/2002	15.00
Global Crossing, Ltd.	Guaranteed Senior Notes	9.625	800.00	1/28/2002	15.00
Global Telesystems, Inc.	Senior Notes	10.875	150.00	12/15/2000	28.00
Global Telesystems, Inc.	Senior Notes	11.000	68.60	12/15/2000	3.00
Global Telesystems, Inc.	Senior Notes	9.875	105.00	8/15/2001	20.00
Global Telesystems, Inc.	Senior Notes	11.500	264.60	8/15/2001	20.00
Globalstar LP	Senior Notes	10.750	325.00	1/16/2001	13.00

RECOVERY RATES FOR TELECOMMUNICATIONS AND E-COMMERCE INDUSTRIES*

			Issue	Default	Default
Issuer	Bond	Coupon	Size	Date	Price (\$)
Globalstar LP	Senior Notes	11.500	300.00	1/16/2001	12.50
Globalstar LP	Senior Notes	11.250	325.00	1/16/2001	8.00
Globalstar LP	Senior Notes	11.375	500.00	1/16/2001	12.50
GST Telecommunications, Inc.	Senior Discount Notes	NA	289.80	5/17/2000	24.80
GST Telecommunications, Inc.	Senior Secured Notes	13.250	265.00	5/17/2000	45.00
GST Telecommunications, Inc.	Senior Subordinated Accrual Notes	12.750	165.30	5/17/2000	6.75
GST Telecommunications, Inc.	Senior Discount Notes	NA	370.40	5/17/2000	56.70
Heartland Wireless Communications, Inc	Senior Notes 10/15/04	14.000	125.00	4/15/1998	28.50
Heartland Wireless Communications, Inc	Senior Notes 4/15/03	13.000	100.00	4/15/1998	30.00
ICG Communications Corp.	Senior Discount Notes	NA	151.72	11/14/2000	8.00
ICG Communications Corp.	Senior Discount Notes	NA	393.97	11/14/2000	8.00
ICG Communications Corp.	Senior Discount Notes	13.500	584.30	11/14/2000	12.00
ICG Communications Corp.	Senior Discount Notes	NA	521.61	11/14/2000	12.00
ICG Communications Corp.	Senior Discount Notes	NA	320.04	11/14/2000	8.00
ICO Global Comm. Services, Inc.	Eurobonds	15.250	107.10	7/1/1999	47.00
ICO Global Comm. Services, Inc.	Senior Notes	15.000	460.00	7/1/1999	44.00
Impsat Fiber Networks, Corp.	Guaranteed Senior Notes	12.125	123.44	12/15/2001	7.25
Impsat Fiber Networks, Corp.	Senior Notes	12.275	195.00	12/15/2001	7.25
Impsat Fiber Networks, Corp.	Senior Notes	13.750	298.28	12/15/2001	7.25
In-Flight Phone Corp.	Senior Discount Notes	14.000	285.80	1/24/1997	4.50
International Wireless Communications	Senior Secured Discount Notes	NA	139.00	9/3/1998	10.00
Ionica Group PLC	Senior Discount Notes	NA	250.00	9/28/1998	3.00
Ionica Group PLC	Senior Notes	13.500	150.00	9/28/1998	30.00
Iridium LLC/Capital Corp.	Senior Notes	13.000	0.30	7/15/1999	19.00
Iridium LLC/Capital Corp.	Senior Notes	10.875	350.00	7/15/1999	19.00
Iridium LLC/Capital Corp.	Senior Notes	11.250	5.60	7/15/1999	19.00
Iridium LLC/Capital Corp.	Senior Notes	14.000	500.00	7/15/1999	19.00
ITC DeltaCom, Inc.	Senior Notes	9.750	125.00	5/14/2002	NA
ITC DeltaCom, Inc.	Senior Notes	8.875	160.00	6/25/2002	NA
ITC DeltaCom, Inc.	Senior Notes	11.000	130.00	6/25/2002	NA
Knology Holdings	Senior Discount Notes	11.875	379.90	9/19/2002	NA
KPN Qwest	Senior Notes	8.125	450.00	5/23/2002	2.06
McLeodUSA, Inc.	Senior Discount Notes	NA	491.06	12/4/2001	21.00
McLeodUSA, Inc.	Senior Notes	8.125	500.00	12/4/2001	24.00
McLeodUSA, Inc.	Senior Notes	8.375	300.00	12/4/2001	24.00
McLeodUSA, Inc.	Senior Notes	9.250	225.00	12/4/2001	24.00
McLeodUSA, Inc.	Senior Notes	9.500	300.00	12/4/2001	24.00
McLeodUSA, Inc.	Senior Notes	11.375	750.00	12/4/2001	24.00
McLeodUSA, Inc.	Senior Notes	11.500	210.00	12/4/2001	22.00
McLeodUSA, Inc.	Senior Notes	12.000	150.00	12/4/2001	22.00
Metricom, Inc.	Guaranteed Senior Notes	13.000	300.00	7/2/2001	20.00
Metrocall, Inc.	Senior Subordinated Notes	11.000	227.35	3/15/2001	17.00

FIGURE 12

RECOVERY RATES FOR TELECOMMUNICATIONS AND E-COMMERCE INDUSTRIES*

Panel A: 1996 - 2002 Q3

~			Issue Size	Default Date	Default Price (\$)
Issuer	Bond	Coupon			
Metrocall, Inc.	Senior Subordinated Notes	10.375	134.97	3/15/2001	17.00
Metrocall, Inc.	Senior Subordinated Notes	9.750	171.34	3/15/2001	17.00
Metrocall, Inc Pronet	Senior Subordinated Notes	11.875	92.97	6/15/2001	17.00
Metromedia Fiber Network, Inc.	Senior Notes	10.000	650.00	8/15/2001	26.50
Metromedia Fiber Network, Inc.	Senior Notes	10.000	750.00	8/15/2001	26.00
Metromedia International	Senior Discount Notes	10.500	210.63	9/30/2002	NA
Mobilemedia Communications	SrSubNts '12/03	10.250	210.00	11/1/1996	44.19
Mobilemedia Communications	SrSubNts '11/07	9.375	250.00	11/1/1996	54.20
Motient, Corp. (American Mobile Satellite)	Guaranteed Senior Notes	12.250	334.75	10/1/2001	30.33
Mpower Holding, Corp.	Senior Notes	13.000	380.56	4/8/2002	NA
Mpower Holding, Corp.	Senior Notes	13.000	56.12	4/8/2002	NA
Netia Holdings +	Guaranteed Senior Notes	10.250	199.50	12/15/2001	17.19
Netia Holdings +	Guaranteed Senior Notes	11.250	192.05	12/15/2001	17.19
Netia Holdings +	Guaranteed Senior Notes	13.125	94.90	12/15/2001	17.19
Nextel International, Inc.	Senior Notes	12.750	650.00	2/1/2002	7.00
Nextel Intl Inc	Senior Discount Notes	12.125	729.67	5/24/2002	33.00
Nextel Intl Inc	Senior Discount Notes	12.125	0.33	5/24/2002	33.00
Nextel Intl Inc	Senior Discount Notes	12.125	0.33	5/24/2002	33.00
Nextel Intl Inc	Senior Discount Notes	12.125	0.33	5/24/2002	33.00
Nextel Intl Inc	Guaranteed Senior Notes	14.000	147.50	5/30/2002	NA
NorthPoint Communications, Inc.	Senior Notes	12.875	400.00	1/16/2001	14.00
NTL, Inc.	Senior Notes	9.750	1300.00	4/1/2002	41.00
NTL, Inc.	Senior Notes	10.000	400.00	4/1/2002	41.00
NTL, Inc.	Senior Notes	11.500	625.00	4/1/2002	41.00
NTL, Inc.	Senior Notes	11.500	1050.00	4/1/2002	41.00

FIGURE 12

RECOVERY RATES FOR TELECOMMUNICATIONS AND E-COMMERCE INDUSTRIES*

			Issue	Default	Default
Issuer	Bond	Coupon	Size	Date	Price (\$)
NTL, Inc.	Senior Notes	11.875	500.00	4/1/2002	41.00
NTL, Inc.	Senior Notes	12.375	450.00	4/1/2002	41.00
NTL, Inc.	Senior Notes	12.750	277.80	4/1/2002	41.00
Optel, Inc.	Senior Notes	11.500	200.00	10/28/1999	33.00
Optel, Inc.	Senior Notes	13.000	225.00	10/28/1999	33.00
Orbcomm Global LP	Senior Notes	14.000	170.00	8/15/2000	15.00
Orbital Imaging Corp.	Senior Notes, Ser. D	11.625	75.00	3/1/2001	13.00
Orbital Imaging Corp.	Senior Notes, Ser. B	11.625	150.00	3/1/2001	13.00
Paging Network, Inc.	Senior Subordinated Notes	10.125	400.00	2/1/2000	39.70
Paging Network, Inc.	Senior Subordinated Notes	8.875	300.00	2/1/2000	39.70
Paging Network, Inc.	Senior Subordinated Notes	10.000	500.00	2/1/2000	39.70
Pathnet Telecommunications, Inc.	Senior Notes	12.250	350.00	4/2/2001	5.00
PhoneTel Tech	Guaranteed Senior Notes	12.000	125.00	1/15/1999	35.00
PSINet, Inc.	Senior Notes	11.500	350.00	3/21/2001	9.00
PSINet, Inc.	Senior Notes	11.000	1050.00	3/21/2001	10.00
PSINet, Inc.	Senior Subordinated Notes	10.500	600.00	3/21/2001	9.00
PSINet, Inc.	Senior Subordinated Notes	10.000	600.00	3/21/2001	9.00
Rhythms NetConnections, Inc.	Senior Notes	12.750	325.00	8/2/2001	11.00
Rhythms NetConnections, Inc.	Senior Subordinated Notes	14.000	300.00	8/2/2001	3.00
Rhythms NetConnections, Inc.	Senior Discount Notes	NA	240.50	8/2/2001	7.21
RSL Communications PLC	Guaranteed Senior Notes	12.875	100.00	3/1/2001	2.00
RSL Communications PLC	Guaranteed Senior Notes	9.125	200.00	3/1/2001	3.25
RSL Communications PLC	Guaranteed Senior Notes - Yankee	NA	278.00	3/16/2001	1.00
RSL Communications PLC	Guaranteed Senior Notes - Yankee	12.250	300.00	3/16/2001	8.00
RSL Communications PLC	Guaranteed Senior Notes - Yankee	10.500	200.00	3/16/2001	8.00
RSL Communications PLC	Guaranteed Senior Notes - Yankee	12.000	100.00	3/16/2001	1.00
RSL Communications PLC	Guaranteed Senior Notes - Yankee	9.875	175.00	3/16/2001	1.00
Source Media, Inc.	Senior Secured Notes	12.000	91.65	5/1/2001	25.00
Spectrasite Holdings	Senior Discount Notes	12.000	200.00	9/15/2002	NA
Startec Global Communications Corp.	Senior Notes	12.000	160.00	11/15/2001	28.75
Teleglobe Holdings(US) Corp	Guaranteed Senior Notes	7.200	600.00	5/15/2002	32.00
Teleglobe Holdings(US) Corp	Guaranteed Senior Notes	7.700	400.00	5/15/2002	32.00
Telegroup, Inc.	Senior Dicount Notes	NA	85.60	2/10/1999	34.00
TeleHub Network Services Corp.	Senior Unsecured Discount Notes	13.875	79.10	10/27/1999	13.00
Telesystem International Wireless, Inc.	Senior Discount Notes	NA	149.31	7/6/2001	39.15
Telesystem International Wireless, Inc.	Senior Discount Notes	NA	340.64	7/6/2001	39.04
Teletrac, Inc.	Senior Subordinated Notes	14.000	98.40	6/9/1999	25.00
Telex Communications, Inc.	Guaranteed Senior Subordinated	10.500	125.00	9/17/2001	26.00
Teligent, Inc.	Senior Notes	11.500	300.00	5/21/2001	2.00
Teligent, Inc.	Senior Discount Notes	NA	372.66	5/21/2001	0.59
United International Holdings, Inc.	Senior Discount Notes	14.000	45.45	11/15/2001	16.00
United International Holdings, Inc.	Senior Discount Notes	14.000	447.42	11/15/2001	16.00

FIGURE 12

RECOVERY RATES FOR TELECOMMUNICATIONS AND E-COMMERCE INDUSTRIES*

Panel A: 1996 - 2002 Q3

Issuer	Bond	Coupon	Issue Size	Default Date	Default Price (\$)
USN Communications	Senior Discount Notes	NA	123.70	2/18/1999	9.00
Velocita Corp/PF Net Communications Limited	Senior Notes	13.750	56.60	7/20/2002	NA
Velocita Corp/PF Net Communications Limited	Senior Notes	13.750	168.40	7/20/2002	NA
Versatel Telecom NV	Senior Notes	11.875	180.00	10/10/2001	33.35
Versatel Telecom NV	Senior Notes	13.250	225.00	10/10/2001	34.36
Versatel Telecom NV	Senior Notes	13.250	150.00	10/10/2001	34.36
Viatel, Inc.	Senior Notes	11.500	200.00	5/2/2001	11.00
Viatel, Inc.	Senior Notes	11.500	269.45	5/2/2001	11.00
Viatel, Inc.	Senior Notes	11.250	400.00	5/2/2001	11.00
Viatel, Inc.	Senior Discount Notes	12.500	410.20	5/2/2001	12.19
Viatel, Inc Econophone	Senior Notes	13.500	150.00	5/2/2001	2.00
WebLink Wireless	Senior Discount Notes	15.000	207.27	5/23/2001	20.00
WebLink Wireless	Senior Discount Notes	NA	271.01	5/23/2001	5.83
Williams Communications Group, Inc.	Senior Notes	10.700	500.00	4/22/2002	16.00
Williams Communications Group, Inc.	Senior Notes	10.875	1500.00	4/22/2002	16.00
Williams Communications Group, Inc.	Senior Notes	11.700	575.00	4/22/2002	16.00
Williams Communications Group, Inc.	Senior Notes	11.875	5.09	4/22/2002	16.00
Williams Communications Group, Inc.	Senior Notes	11.875	419.91	4/22/2002	16.00
Winstar Communications, Inc.	Senior Discount Notes	NA	551.40	4/15/2001	0.42
Winstar Communications, Inc.	Senior Notes	12.750	639.75	4/15/2001	1.38
Winstar Communications, Inc.	Senior Notes	12.500	325.00	4/15/2001	1.38
Winstar Communications, Inc.	Senior Discount Notes	14.000	8.73	4/15/2001	102.50
Winstar Communications, Inc.	Senior Subordinated Notes	10.000	7.13	4/18/2001	92.00
Wireless One, Inc.	Senior Notes	13.000	150.00	2/11/1999	10.00
Wireless One, Inc.	Senior Discount Notes	NA	175.10	2/11/1999	9.57
World Access, Inc.	Senior Notes	13.250	300.00	4/4/2001	5.00
WorldCom	Bonds	8.250	4600.00	7/21/2002	14.00
WorldCom	Notes	7.500	4000.00	7/21/2002	14.00
WorldCom	Senior Notes	6.400	2250.00	7/21/2002	14.00
WorldCom	Notes	6.950	1750.00	7/21/2002	14.00
WorldCom	Notes	6.500	1500.00	7/21/2002	14.00
WorldCom	Notes	6.750	1250.00	7/21/2002	14.00
WorldCom	Notes	8.000	1250.00	7/21/2002	14.00

RECOVERY RATES FOR TELECOMMUNICATIONS AND E-COMMERCE INDUSTRIES*

Sesion	Issuer	Bond		Issue Size	Default Date	Default Price (\$)
WorldCom Senior Notes 7.750 110.00 7.21/2002 14.00 WorldCom Notes 3.735 1000.00 7.21/2002 14.00 WorldCom Notes 7.375 1000.00 7.21/2002 14.00 WorldCom Senior Notes 6.250 600.00 7.21/2002 14.00 WorldCom Senior Notes 6.500 500.00 7.21/2002 14.00 WorldCom Senior Notes 6.500 500.00 7.21/2002 14.00 WorldCom Debentures 7.125 500.00 7.21/2002 14.00 WorldCom Senior Notes 7.750 300.00 7.21/2002 14.00 WorldCom Debentures 7.750 300.00 7.21/2002 14.00 WorldCom Notes 18.500 151.200 7.21/2002 14.00 WorldCom/Intermedia Senior Discount Notes 11.250 319.94 7.21/2002 14.00 WorldCom/Intermedia Senior Discount Notes 11.250 319.94 7.21/20			Coupon			
WorldCom Notes 7.375 1000.00 7.21/2002 14.00 WorldCom Notes 3.375 1000.00 7.21/2002 14.00 WorldCom Notes 7.875 1000.00 7.21/2002 14.00 WorldCom Senior Notes 6.250 600.00 7.21/2002 14.00 WorldCom Senior Notes 6.500 500.00 7.21/2002 14.00 WorldCom Debentures 1.125 500.00 7.21/2002 14.00 WorldCom Senior Notes 7.250 500.00 7.21/2002 14.00 WorldCom Senior Notes 7.750 300.00 7.21/2002 14.00 WorldCom Debentures 7.750 300.00 7.21/2002 14.00 WorldCom/Morlmer Debentures 7.750 240.00 7.21/2002 14.00 WorldCom/Internedia Senior Notes 11.250 319.94 7.21/2002 14.00 WorldCom/Internedia Senior Notes 11.250 319.94 7.21/2002	WorldCom	Notes	8.250	1250.00	7/21/2002	14.00
WorkDCom Notes 7.375 1000,00 7:21/2002 14.00 WorkDCom Notes 7.875 1000,00 7:21/2002 14.00 WorkDCom Senior Notes 6.250 600.00 7:21/2002 14.00 WorkDCom Senior Notes 6.500 500.00 7:21/2002 14.00 WorkDCom Debentures 7.125 500.00 7:21/2002 14.00 WorkDCom Senior Notes 7.250 500.00 7/21/2002 14.00 WorkDCom Senior Notes 7.750 300.00 7/21/2002 14.00 WorkDCom Debentures 7.750 300.00 7/21/2002 14.00 WorkDCom/Brook Fiber Senior Notes 18.500 151.200 7/21/2002 14.00 WorkDCom/Brook Fiber Senior Notes 11.250 319.94 7/21/2002 14.00 WorkDCom/Intermedia Senior Notes 11.250 319.94 7/21/2002 14.00 WorkDCom/Intermedia Senior Notes 12.250 346.22	WorldCom	Senior Notes	7.750	1100.00	7/21/2002	14.00
WorldCom Notes 7.875 1000,00 721/2002 14.00 WorldCom Senior Notes 6.250 600.00 721/2002 14.00 WorldCom Senior Notes 6.250 600.00 721/2002 14.00 WorldCom Senior Notes 6.500 500.00 721/2002 14.00 WorldCom Debentures 7.125 500.00 721/2002 14.00 WorldCom Senior Notes 7.250 500.00 721/2002 14.00 WorldCom Senior Notes 7.750 300.00 721/2002 14.00 WorldCom Debentures 7.750 300.00 721/2002 14.00 WorldCom Debentures 7.750 300.00 721/2002 14.00 WorldCom Debentures 7.750 300.00 721/2002 14.00 WorldCom Senior Notes 11.250 319.94 721/2002 14.00 WorldCom/Intermedia Senior Notes 11.250 319.94 721/2002 14.00	WorldCom	Notes	7.375	1000.00	7/21/2002	14.00
WorldCom Senior Notes 6,250 600.00 721/2002 14.00 WorldCom Senior Notes 7,550 600.00 721/2002 14.00 WorldCom Senior Notes 6,500 300.00 721/2002 14.00 WorldCom Debentures 7,125 500.00 721/2002 14.00 WorldCom Senior Notes 7,750 300.00 721/2002 14.00 WorldCom Debentures 7,750 300.00 721/2002 14.00 WorldCom Notes 18.500 1512.00 721/2002 14.00 WorldCom/Intermedia Senior Notes 11.250 319.94 721/2002 14.00 WorldCom/Intermedia Senior Discount Notes 11.250 319.94 721/2002 14.00 WorldCom/Intermedia Senior Discount Notes 11.250 319.94 721/2002 14.00 WorldCom/Intermedia Senior Notes 8.600 198.58 721/2002 14.00 WorldCom/Intermedia Senior Notes 8.500	WorldCom	Notes	7.375	1000.00	7/21/2002	14.00
WorldCom Senior Notes 7,550 600.00 721/2002 14.00 WorldCom Debentures 6,500 500.00 721/2002 14.00 WorldCom Debentures 7,125 500.00 721/2002 14.00 WorldCom Senior Notes 7,250 500.00 7/21/2002 14.00 WorldCom Debentures 7,750 200.00 7/21/2002 14.00 WorldCom Osenior Notes 18.500 1512.00 7/21/2002 14.00 WorldCom/Brock Fiber Senior Notes 11.250 319.94 7/21/2002 14.00 WorldCom/Intermedia Senior Discount Notes 11.250 319.94 7/21/2002 14.00 WorldCom/Intermedia Senior Sub Notes 11.250 319.94 7/21/2002 14.00 WorldCom/Intermedia Senior Notes 12.250 246.22 7/21/2002 14.00 WorldCom/Intermedia Senior Notes 8.500 123.89 7/21/2002 14.00 WorldCom/Intermedia Senior Notes <	WorldCom	Notes	7.875	1000.00	7/21/2002	14.00
WorldCom Senior Notes 6.500 500.00 7.21/2002 14.00 WorldCom Debentures 7.125 500.00 7/21/2002 14.00 WorldCom Senior Notes 7.250 500.00 7/21/2002 14.00 WorldCom Senior Notes 7.750 300.00 7/21/2002 14.00 WorldCom Debentures 7.750 240.00 7/21/2002 14.00 WorldCom/Brooks Fiber Senior Notes 18.500 1512.00 7/21/2002 14.00 WorldCom/Intermedia Senior Discount Notes 11.250 319.94 7/21/2002 14.00 WorldCom/Intermedia Senior Discount Notes 11.250 319.94 7/21/2002 14.00 WorldCom/Intermedia Senior Notes 11.250 319.94 7/21/2002 14.00 WorldCom/Intermedia Senior Notes 11.250 319.94 7/21/2002 14.00 WorldCom/Intermedia Senior Notes 11.250 319.94 7/21/2002 14.00 WorldCom/Intermedia Senio	WorldCom	Senior Notes	6.250	600.00	7/21/2002	14.00
WorldCom Debentures 7.125 500.00 7/21/2002 14.00 WorldCom Senior Notes 7.250 500.00 7/21/2002 14.00 WorldCom Senior Notes 7.750 300.00 7/21/2002 14.00 WorldCom Debentures 7.750 240.00 7/21/2002 14.00 WorldCom/Brooks Fiber Senior Notes 18.500 1512.00 7/21/2002 14.00 WorldCom/Intermedia Senior Discount Notes 11.250 319.94 7/21/2002 14.00 WorldCom/Intermedia Senior Discount Notes 11.250 319.94 7/21/2002 14.00 WorldCom/Intermedia Senior Sub Notes 11.250 319.94 7/21/2002 14.00 WorldCom/Intermedia Senior Sub Notes 11.250 319.94 7/21/2002 14.00 WorldCom/Intermedia Senior Notes 8.600 198.58 7/21/2002 14.00 WorldCom/Intermedia Senior Notes 8.600 198.58 7/21/2002 14.00 WorldCom/Intermedia	WorldCom	Senior Notes	7.550	600.00	7/21/2002	14.00
WorldCom Senior Notes 7.250 500.00 7/21/2002 14.00 WorldCom Senior Notes 7.750 300.00 7/21/2002 14.00 WorldCom Debentures 7.750 240.00 7/21/2002 14.00 WorldCom/Brooks Fiber Senior Notes 18.500 1512.00 7/21/2002 14.00 WorldCom/Intermedia Senior Discount Notes 11.250 319.94 7/21/2002 14.00 WorldCom/Intermedia Senior Discount Notes 11.250 319.94 7/21/2002 14.00 WorldCom/Intermedia Senior Discount Notes 11.250 319.94 7/21/2002 14.00 WorldCom/Intermedia Senior Discount Notes 12.250 319.94 7/21/2002 14.00 WorldCom/Intermedia Senior Notes 8.600 198.58 7/21/2002 14.00 WorldCom/Intermedia Senior Notes 8.500 122.58 7/21/2002 14.00 WorldCom/Intermedia Senior Notes 8.500 122.58 7/21/2002 14.00 W	WorldCom	Senior Notes	6.500	500.00	7/21/2002	14.00
WorldCom Senior Notes 7.750 300.00 7/21/2002 14.00 WorldCom Debentures 7.750 240.00 7/21/2002 14.00 WorldCom Notes 18.500 1512.00 7/21/2002 14.00 WorldCom/Brooks Fiber Senior Notes 10.000 9.00 7/21/2002 14.00 WorldCom/Intermedia Senior Discount Notes 11.250 319.94 7/21/2002 14.00 WorldCom/Intermedia Senior Discount Notes 11.250 319.94 7/21/2002 14.00 WorldCom/Intermedia Senior Sub Notes 12.250 319.94 7/21/2002 14.00 WorldCom/Intermedia Senior Notes 8.600 198.58 7/21/2002 14.00 WorldCom/Intermedia Senior Notes 8.500 123.89 7/21/2002 14.00 WorldCom/Intermedia Senior Notes 8.500 123.89 7/21/2002 14.00 WorldCom/Intermedia Senior Notes 8.500 123.89 7/21/2002 14.00 WorldCom/Intermedia <td>WorldCom</td> <td>Debentures</td> <td>7.125</td> <td>500.00</td> <td>7/21/2002</td> <td>14.00</td>	WorldCom	Debentures	7.125	500.00	7/21/2002	14.00
WorldCom Debentures 7.750 240.00 72/12/002 14.00 WorldCom Notes 18.500 1512.00 72/12/002 14.00 WorldCom/Brooks Fiber Senior Notes 110.000 9.00 72/12/002 14.00 WorldCom/Intermedia Senior Discount Notes 11.250 319.94 72/12/002 14.00 WorldCom/Intermedia Senior Discount Notes 11.250 319.94 72/12/002 14.00 WorldCom/Intermedia Senior Discount Notes 11.250 319.94 72/12/002 14.00 WorldCom/Intermedia Senior Sub Notes 12.250 246.22 72/12/002 14.00 WorldCom/Intermedia Senior Notes 8.600 198.58 72/12/002 14.00 WorldCom/Intermedia Senior Notes 8.600 123.89 72/12/002 14.00 WorldCom/Intermedia Senior Notes 8.870 116.81 72/12/002 14.00 WorldCom/Intermedia Senior Notes 8.875 116.81 72/12/002 14.00 Wo	WorldCom	Senior Notes	7.250	500.00	7/21/2002	14.00
WorldCom Notes 18.500 1512.00 7/21/2002 14.00 WorldCom/Brooks Fiber Senior Notes 11.250 319.94 7/21/2002 14.00 WorldCom/Intermedia Senior Discount Notes 11.250 319.94 7/21/2002 14.00 WorldCom/Intermedia Senior Discount Notes 11.250 319.94 7/21/2002 14.00 WorldCom/Intermedia Senior Discount Notes 12.250 319.94 7/21/2002 14.00 WorldCom/Intermedia Senior Sub Notes 12.250 246.22 7/21/2002 14.00 WorldCom/Intermedia Senior Notes 8.600 198.58 7/21/2002 14.00 WorldCom/Intermedia Senior Notes 8.500 123.89 7/21/2002 14.00 WorldCom/Intermedia Senior Notes 9.500 122.58 7/21/2002 14.00 WorldCom/Intermedia Senior Notes 8.875 116.81 7/21/2002 14.00 WorldCom/Intermedia Senior Notes 7.750 450.00 7/21/2002 14.00	WorldCom	Senior Notes	7.750	300.00	7/21/2002	14.00
WorldCom/Brooks Fiber Senior Notes 10,000 9,00 7/21/2002 14,00 WorldCom/Intermedia Senior Discount Notes 11,250 319,94 7/21/2002 14,00 WorldCom/Intermedia Senior Discount Notes 11,250 319,94 7/21/2002 14,00 WorldCom/Intermedia Senior Discount Notes 11,250 319,94 7/21/2002 14,00 WorldCom/Intermedia Senior Notes 12,250 246,22 7/21/2002 14,00 WorldCom/Intermedia Senior Notes 8,600 198,58 7/21/2002 14,00 WorldCom/Intermedia Senior Notes 8,500 123,89 7/21/2002 14,00 WorldCom/Intermedia Senior Notes 8,850 123,89 7/21/2002 14,00 WorldCom/Intermedia Senior Notes 8,875 116,81 7/21/2002 14,00 WorldCom/Intermedia Senior Notes 8,875 116,81 7/21/2002 14,00 WorldCom/Intermedia Senior Notes 6,875 1400 7/21/2002 14,00	WorldCom	Debentures	7.750	240.00	7/21/2002	14.00
WorldCom/Intermedia Senior Discount Notes 11.250 319.94 7/21/2002 14.00 WorldCom/Intermedia Senior Discount Notes 11.250 319.94 7/21/2002 14.00 WorldCom/Intermedia Senior Discount Notes 11.250 319.94 7/21/2002 14.00 WorldCom/Intermedia Senior Notes 12.250 246.22 7/21/2002 14.00 WorldCom/Intermedia Senior Notes 8.600 198.58 7/21/2002 14.00 WorldCom/Intermedia Senior Notes 8.500 123.89 7/21/2002 14.00 WorldCom/Intermedia Senior Notes 8.875 116.81 7/21/2002 14.00 WorldCom/Intermedia Senior Notes 6.950 300.00 7/21/2002 14.00	WorldCom	Notes	18.500	1512.00	7/21/2002	14.00
WorldCom/Intermedia Senior Discount Notes 11.250 319.94 7/21/2002 14.00 WorldCom/Intermedia Senior Discount Notes 11.250 319.94 7/21/2002 14.00 WorldCom/Intermedia Senior Sub Notes 12.250 246.22 7/21/2002 14.00 WorldCom/Intermedia Senior Notes 8.600 198.58 7/21/2002 14.00 WorldCom/Intermedia Senior Notes 8.500 123.89 7/21/2002 14.00 WorldCom/Intermedia Senior Notes 8.500 123.89 7/21/2002 14.00 WorldCom/Intermedia Senior Notes 8.500 123.89 7/21/2002 14.00 WorldCom/Intermedia Senior Notes 8.875 116.81 7/21/2002 14.00 WorldCom/MCI Debentures 7.750 450.00 7/21/2002 14.00 WorldCom/MCI Senior Notes 6.950 300.00 7/21/2002 14.00 WorldCom/MCI Senior unsecured notes 7.650 98.64 9/15/2002 NA AT	WorldCom/Brooks Fiber	Senior Notes	10.000	9.00	7/21/2002	14.00
WorldCom/Intermedia Senior Discount Notes 11.250 319.94 7/21/2002 14.00 WorldCom/Intermedia Senior Notes 12.250 246.22 7/21/2002 14.00 WorldCom/Intermedia Senior Notes 8.600 198.58 7/21/2002 14.00 WorldCom/Intermedia Senior Notes 8.500 123.89 7/21/2002 14.00 WorldCom/Intermedia Senior Notes 9.500 122.58 7/21/2002 14.00 WorldCom/Intermedia Senior Notes 9.500 122.58 7/21/2002 14.00 WorldCom/Intermedia Senior Notes 8.875 116.81 7/21/2002 14.00 WorldCom/MCI Debentures 7.500 450.00 7/21/2002 14.00 WorldCom/MCI Debentures 7.500 400.00 7/21/2002 14.00 WorldCom/MCI Debentures 8.250 300.00 7/21/2002 14.00 AT&T Canada Inc. Senior unsecured notes 7.650 998.64 9/15/2002 NA AT&T Canada Inc.	WorldCom/Intermedia	Senior Discount Notes	11.250	319.94	7/21/2002	14.00
WorldCom/Intermedia Senior Sub Notes 12.250 246.22 7/21/2002 14.00 WorldCom/Intermedia Senior Notes 8.600 198.58 7/21/2002 14.00 WorldCom/Intermedia Senior Notes 8.500 123.89 7/21/2002 14.00 WorldCom/Intermedia Senior Notes 9.500 122.58 7/21/2002 14.00 WorldCom/Intermedia Senior Notes 8.875 116.81 7/21/2002 14.00 WorldCom/MCI Debentures 7.750 450.00 7/21/2002 14.00 WorldCom/MCI Debentures 7.500 400.00 7/21/2002 14.00 WorldCom/MCI Senior Notes 6.950 300.00 7/21/2002 14.00 WorldCom/MCI Senior unsecured notes 7.650 998.64 9/15/2002 14.00 WorldCom/MCI Debentures 7.650 998.64 9/15/2002 NA AT&T Canada Inc. Senior unsecured notes 7.650 998.64 9/15/2002 NA AT&T Canada Inc. S	WorldCom/Intermedia	Senior Discount Notes	11.250	319.94	7/21/2002	14.00
WorldCom/Intermedia Senior Notes 8.600 198.58 7/21/2002 14.00 WorldCom/Intermedia Senior Notes 8.500 123.89 7/21/2002 14.00 WorldCom/Intermedia Senior Notes 9.500 122.58 7/21/2002 14.00 WorldCom/Intermedia Senior Notes 8.875 116.81 7/21/2002 14.00 WorldCom/MC1 Debentures 7.750 450.00 7/21/2002 14.00 WorldCom/MC1 Debentures 7.500 400.00 7/21/2002 14.00 WorldCom/MC1 Senior Notes 6.950 300.00 7/21/2002 14.00 WorldCom/MC1 Debentures 6.950 300.00 7/21/2002 14.00 WorldCom/MC1 Debentures 6.950 300.00 7/21/2002 14.00 WorldCom/MC1 Debentures 7.650 998.64 9/15/2002 NA AT&T Canada Inc. Senior unsecured notes 7.650 998.64 9/15/2002 NA Talto Holdings Senior unsecured notes	WorldCom/Intermedia	Senior Discount Notes	11.250	319.94	7/21/2002	14.00
WorldCom/Intermedia Senior Notes 8.500 123.89 7/21/2002 14.00 WorldCom/Intermedia Senior Notes 9.500 122.58 7/21/2002 14.00 WorldCom/Intermedia Senior Notes 8.875 116.81 7/21/2002 14.00 WorldCom/MCI Debentures 7.750 450.00 7/21/2002 14.00 WorldCom/MCI Debentures 7.500 400.00 7/21/2002 14.00 WorldCom/MCI Senior Notes 6.950 300.00 7/21/2002 14.00 WorldCom/MCI Debentures 8.250 200.00 7/21/2002 14.00 WorldCom/MCI Debentures 7.650 998.64 9/15/2002 14.00 WorldCom/MCI Debentures 7.650 998.64 9/15/2002 14.00 WorldCom/MCI Debentures 7.650 998.64 9/15/2002 NA AT&T Canada Inc. Senior unsecured notes 7.625 250.00 9/15/2002 NA Talva Deldings Senior unsecured notes <t< td=""><td>WorldCom/Intermedia</td><td>Senior Sub Notes</td><td>12.250</td><td>246.22</td><td>7/21/2002</td><td>14.00</td></t<>	WorldCom/Intermedia	Senior Sub Notes	12.250	246.22	7/21/2002	14.00
WorldCom/Intermedia Senior Notes 9.500 122.58 7/21/2002 14.00 WorldCom/Intermedia Senior Notes 8.875 116.81 7/21/2002 14.00 WorldCom/MCI Debentures 7.750 450.00 7/21/2002 14.00 WorldCom/MCI Debentures 7.500 400.00 7/21/2002 14.00 WorldCom/MCI Senior Notes 6.950 300.00 7/21/2002 14.00 WorldCom/MCI Debentures 8.250 200.00 7/21/2002 14.00 WorldCom/MCI Debentures 8.250 200.00 7/21/2002 14.00 WorldCom/MCI Debentures 8.250 200.00 7/21/2002 14.00 AT&TCARGAI Inc. Senior unsecured notes 7.650 998.64 9/15/2002 NA AT&T Canada Inc. Senior unsecured notes 7.150 96.00 9/15/2002 NA AT&T Canada Inc. Senior unsecured notes 11.000 115.00 4/24/1900 NA XO Communications, Inc. Senior Not	WorldCom/Intermedia	Senior Notes	8.600	198.58	7/21/2002	14.00
WorldCom/Intermedia Senior Notes 8.875 116.81 7/21/2002 14.00 WorldCom/MCI Debentures 7.750 450.00 7/21/2002 14.00 WorldCom/MCI Debentures 7.500 400.00 7/21/2002 14.00 WorldCom/MCI Senior Notes 6.950 300.00 7/21/2002 14.00 WorldCom/MCI Debentures 8.250 200.00 7/21/2002 14.00 WorldCom/MCI Debentures 7.650 290.00 7/21/2002 14.00 WorldCom/MCI Senior unsecured notes 7.650 298.64 9/15/2002 NA AT&T Canada Inc. Senior unsecured notes 7.655 250.00 9/15/2002 NA AT&T Canada Inc. Senior unsecured notes 7.150 96.00 9/15/2002 NA ATalton Holdings Senior Discount Notes 11.000 115.00 4/24/1900 NA XO Communications, Inc. Senior Notes 9.000 335.00 12/1/2001 17.00 XO Communications, Inc. <	WorldCom/Intermedia	Senior Notes	8.500	123.89	7/21/2002	14.00
WorldCom/MCI Debentures 7.750 450.00 7/21/2002 14.00 WorldCom/MCI Debentures 7.500 400.00 7/21/2002 14.00 WorldCom/MCI Senior Notes 6.950 300.00 7/21/2002 14.00 WorldCom/MCI Debentures 8.250 200.00 7/21/2002 14.00 AT&T Canada Inc. Senior unsecured notes 7.650 998.64 9/15/2002 NA AT&T Canada Inc. Senior unsecured notes 7.625 250.00 9/15/2002 NA AT&T Canada Inc. Senior unsecured notes 7.150 96.00 9/15/2002 NA AT&T Canada Inc. Senior unsecured notes 11.000 115.00 9/15/2002 NA AT&T Canada Inc. Senior unsecured notes 11.000 115.00 4/24/1900 NA XO Communications, Inc. Senior Notes NA 334.02 12/1/2001 11.50 XO Communications, Inc. Senior Notes 9.000 335.00 12/1/2001 17.00 XO Communications,	WorldCom/Intermedia	Senior Notes	9.500	122.58	7/21/2002	14.00
WorldCom/MCI Debentures 7.500 400.00 7/21/2002 14.00 WorldCom/MCI Senior Notes 6.950 300.00 7/21/2002 14.00 WorldCom/MCI Debentures 8.250 200.00 7/21/2002 14.00 AT&T Canada Inc. Senior unsecured notes 7.650 998.64 9/15/2002 NA AT&T Canada Inc. Senior unsecured notes 7.625 250.00 9/15/2002 NA AT&T Canada Inc. Senior unsecured notes 7.150 96.00 9/15/2002 NA Talton Holdings Senior unsecured notes 11.000 115.00 4/24/1900 NA XO Communications, Inc. Senior Discount Notes NA 334.02 12/1/2001 11.50 XO Communications, Inc. Senior Notes 9.000 335.00 12/1/2001 17.00 XO Communications, Inc. Senior Notes 9.625 400.00 12/1/2001 17.00 XO Communications, Inc. Senior Notes 10.500 398.17 12/1/2001 17.00 <	WorldCom/Intermedia	Senior Notes	8.875	116.81	7/21/2002	14.00
WorldCom/MCI Senior Notes 6.950 300.00 7/21/2002 14.00 WorldCom/MCI Debentures 8.250 200.00 7/21/2002 14.00 AT&T Canada Inc. Senior unsecured notes 7.650 998.64 9/15/2002 NA AT&T Canada Inc. Senior unsecured notes 7.625 250.00 9/15/2002 NA AT&T Canada Inc. Senior unsecured notes 7.150 96.00 9/15/2002 NA Talton Holdings Senior unsecured notes 11.000 115.00 4/24/1900 NA XO Communications, Inc. Senior Discount Notes NA 334.02 12/1/2001 11.50 XO Communications, Inc. Senior Notes 9.000 335.00 12/1/2001 17.00 XO Communications, Inc. Senior Notes 9.625 400.00 12/1/2001 17.00 XO Communications, Inc. Senior Notes 10.500 398.17 12/1/2001 17.00 XO Communications, Inc. Senior Notes 10.500 398.17 12/1/2001 17.00	WorldCom/MCI	Debentures	7.750	450.00	7/21/2002	14.00
WorldCom/MCI Debentures 8.250 200.00 7/21/2002 14.00 AT&T Canada Inc. Senior unsecured notes 7.650 998.64 9/15/2002 NA AT&T Canada Inc. Senior unsecured notes 7.625 250.00 9/15/2002 NA AT&T Canada Inc. Senior unsecured notes 7.150 96.00 9/15/2002 NA Talton Holdings Senior unsecured notes 11.000 115.00 4/24/1900 NA XO Communications, Inc. Senior Discount Notes NA 334.02 12/1/2001 11.50 XO Communications, Inc. Senior Notes 9.000 335.00 12/1/2001 17.00 XO Communications, Inc. Senior Notes 9.625 400.00 12/1/2001 17.00 XO Communications, Inc. Senior Notes 10.500 398.17 12/1/2001 17.00 XO Communications, Inc. Senior Notes 10.750 675.00 12/1/2001 17.00 XO Communications, Inc. Senior Notes 10.750 675.00 12/1/2001 17.00	WorldCom/MCI	Debentures	7.500	400.00	7/21/2002	14.00
AT&T Canada Inc. Senior unsecured notes 7.650 998.64 9/15/2002 NA AT&T Canada Inc. Senior unsecured notes 7.625 250.00 9/15/2002 NA AT&T Canada Inc. Senior unsecured notes 7.150 96.00 9/15/2002 NA Talton Holdings Senior unsecured notes 11.000 115.00 4/24/1900 NA XO Communications, Inc. Senior Discount Notes NA 334.02 12/1/2001 11.50 XO Communications, Inc. Senior Notes 9.000 335.00 12/1/2001 17.00 XO Communications, Inc. Senior Notes 9.625 400.00 12/1/2001 17.00 XO Communications, Inc. Senior Notes 10.500 398.17 12/1/2001 17.00 XO Communications, Inc. Senior Notes 10.750 675.00 12/1/2001 17.00 XO Communications, Inc. Senior Notes 10.750 675.00 12/1/2001 17.00 XO Communications, Inc. Senior Notes 10.750 500.00 12/1/2001 17.00	WorldCom/MCI	Senior Notes	6.950	300.00	7/21/2002	14.00
AT&T Canada Inc. Senior unsecured notes 7.625 250.00 9/15/2002 NA AT&T Canada Inc. Senior unsecured notes 7.150 96.00 9/15/2002 NA Talton Holdings Senior unsecured notes 11.000 115.00 4/24/1900 NA XO Communications, Inc. Senior Discount Notes NA 334.02 12/1/2001 11.50 XO Communications, Inc. Senior Notes 9.000 335.00 12/1/2001 17.00 XO Communications, Inc. Senior Notes 9.625 400.00 12/1/2001 17.00 XO Communications, Inc. Senior Notes 10.500 398.17 12/1/2001 17.00 XO Communications, Inc. Senior Notes 10.750 675.00 12/1/2001 17.00 XO Communications, Inc. Senior Notes 10.750 675.00 12/1/2001 17.00 XO Communications, Inc. Senior Notes 10.750 500.00 12/1/2001 17.00	WorldCom/MCI	Debentures	8.250	200.00	7/21/2002	14.00
AT&T Canada Inc. Senior unsecured notes 7.150 96.00 9/15/2002 NA Talton Holdings Senior unsecured notes 11.000 115.00 4/24/1900 NA XO Communications, Inc. Senior Discount Notes NA 334.02 12/1/2001 11.50 XO Communications, Inc. Senior Notes 9.000 335.00 12/1/2001 17.00 XO Communications, Inc. Senior Notes 9.625 400.00 12/1/2001 17.00 XO Communications, Inc. Senior Notes 10.500 1.83 12/1/2001 17.00 XO Communications, Inc. Senior Notes 10.500 398.17 12/1/2001 17.00 XO Communications, Inc. Senior Notes 10.750 675.00 12/1/2001 17.00 XO Communications, Inc. Senior Notes 10.750 500.00 12/1/2001 17.00	AT&T Canada Inc.	Senior unsecured notes	7.650	998.64	9/15/2002	NA
Talton Holdings Senior unsecured notes 11.000 115.00 4/24/1900 NA XO Communications, Inc. Senior Discount Notes NA 334.02 12/1/2001 11.50 XO Communications, Inc. Senior Notes 9.000 335.00 12/1/2001 17.00 XO Communications, Inc. Senior Notes 9.625 400.00 12/1/2001 17.00 XO Communications, Inc. Senior Notes 10.500 1.83 12/1/2001 17.00 XO Communications, Inc. Senior Notes 10.500 398.17 12/1/2001 17.00 XO Communications, Inc. Senior Notes 10.750 675.00 12/1/2001 17.00 XO Communications, Inc. Senior Notes 10.750 500.00 12/1/2001 17.00	AT&T Canada Inc.	Senior unsecured notes	7.625	250.00	9/15/2002	NA
XO Communications, Inc. Senior Discount Notes NA 334.02 12/1/2001 11.50 XO Communications, Inc. Senior Notes 9.000 335.00 12/1/2001 17.00 XO Communications, Inc. Senior Notes 9.625 400.00 12/1/2001 17.00 XO Communications, Inc. Senior Notes 10.500 1.83 12/1/2001 17.00 XO Communications, Inc. Senior Notes 10.500 398.17 12/1/2001 17.00 XO Communications, Inc. Senior Notes 10.750 675.00 12/1/2001 17.00 XO Communications, Inc. Senior Notes 10.750 500.00 12/1/2001 17.00	AT&T Canada Inc.	Senior unsecured notes	7.150	96.00	9/15/2002	NA
XO Communications, Inc. Senior Notes 9.000 335.00 12/1/2001 17.00 XO Communications, Inc. Senior Notes 9.625 400.00 12/1/2001 17.00 XO Communications, Inc. Senior Notes 10.500 1.83 12/1/2001 17.00 XO Communications, Inc. Senior Notes 10.500 398.17 12/1/2001 17.00 XO Communications, Inc. Senior Notes 10.750 675.00 12/1/2001 17.00 XO Communications, Inc. Senior Notes 10.750 500.00 12/1/2001 17.00	Talton Holdings	Senior unsecured notes	11.000	115.00	4/24/1900	NA
XO Communications, Inc. Senior Notes 9.625 400.00 12/1/2001 17.00 XO Communications, Inc. Senior Notes 10.500 1.83 12/1/2001 17.00 XO Communications, Inc. Senior Notes 10.500 398.17 12/1/2001 17.00 XO Communications, Inc. Senior Notes 10.750 675.00 12/1/2001 17.00 XO Communications, Inc. Senior Notes 10.750 500.00 12/1/2001 17.00	XO Communications, Inc.	Senior Discount Notes	NA	334.02	12/1/2001	11.50
XO Communications, Inc. Senior Notes 10.500 1.83 12/1/2001 17.00 XO Communications, Inc. Senior Notes 10.500 398.17 12/1/2001 17.00 XO Communications, Inc. Senior Notes 10.750 675.00 12/1/2001 17.00 XO Communications, Inc. Senior Notes 10.750 500.00 12/1/2001 17.00	XO Communications, Inc.	Senior Notes	9.000	335.00	12/1/2001	17.00
XO Communications, Inc. Senior Notes 10.500 398.17 12/1/2001 17.00 XO Communications, Inc. Senior Notes 10.750 675.00 12/1/2001 17.00 XO Communications, Inc. Senior Notes 10.750 500.00 12/1/2001 17.00	XO Communications, Inc.	Senior Notes	9.625	400.00	12/1/2001	17.00
XO Communications, Inc. Senior Notes 10.750 675.00 12/1/2001 17.00 XO Communications, Inc. Senior Notes 10.750 500.00 12/1/2001 17.00	XO Communications, Inc.	Senior Notes	10.500	1.83	12/1/2001	17.00
XO Communications, Inc. Senior Notes 10.750 500.00 12/1/2001 17.00	XO Communications, Inc.	Senior Notes	10.500	398.17	12/1/2001	17.00
·	XO Communications, Inc.	Senior Notes	10.750	675.00	12/1/2001	17.00
XO Communications, Inc. Senior Notes 12.500 350.00 12/1/2001 17.00	XO Communications, Inc.	Senior Notes	10.750	500.00	12/1/2001	17.00
	XO Communications, Inc.	Senior Notes	12.500	350.00	12/1/2001	17.00

FIGURE 12

RECOVERY RATES FOR TELECOMMUNICATIONS AND E-COMMERCE INDUSTRIES*

			Issue	Default	Default
Issuer	Bond	Coupon	Size	Date	Price (\$)
XO Communications, Inc.	Senior Notes	12.750	150.00	12/1/2001	17.00
XO Communications, Inc.	Senior Discount Notes	NA	572.58	12/1/2001	11.50
XO Communications, Inc.	Senior Discount Notes	NA	457.18	12/1/2001	11.50
			-		
	76 Firms		94231.58	Average Pri	ce \$ 19.87
	245 Issues				
				Weighted Average Pri	ce <u>\$ 15.09</u>
				Standard Deviation	on \$ 14.13

PANEL B: 1998 - 2002 By Year

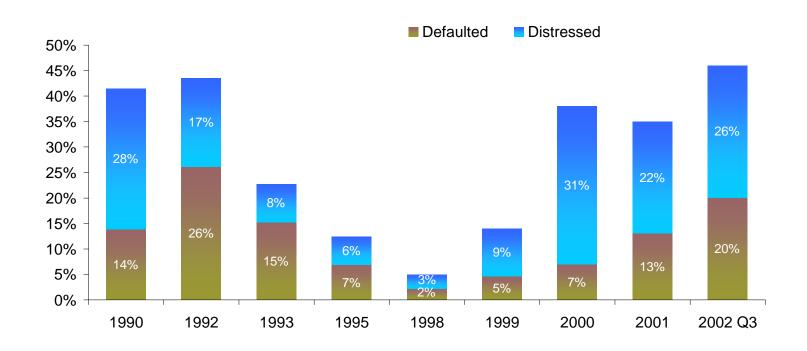
		AVERAGE RECOVERY	WEIGHTED	
YEAR	NUMBER OF ISSUES	PRICE	AVERAGE	
1998	8	\$20.81	\$18.84	•
1999	16	\$23.47	\$25.58	
2000	18	\$24.50	\$24.69	
2001	118	\$18.69	\$16.07	
2002 - Q3	78	\$19.09	\$11.64	_
	238	\$19.65	\$16.00	-

^{*} Includes Wireless Equipment and Satellite Telecommunication Companies in addition to Telecommunication Service Companies.

Source: Authors' compilation from various Dealer Quotes.

FIGURE 13

DISTRESSED (a) AND DEFAULTED DEBT AS A PERCENTAGE OF TOTAL HIGH YIELD DEBT MARKET



(a) Defined as yield-to-maturity spread greater than or equal to 1000bp over comparable Treasuries.

Source: Salomon Smith Barney and NYU Salomon Center

FIGURE 14
ESTIMATED FACE AND MARKET VALUES OF DEFAULTED AND DISTRESSED DEBT 2001-2002 (\$ billion)

	12/3	31/2001	Face Value 9/3	0/2002	12/3	<u> </u> 1/2001	Market Value xFace Value	9/3	0/2002	xFace Value
<u>Public Debt</u> Defaulted	\$	96.3	\$	162.7	\$	24.1	0.25	\$	32.5	0.20
Distressed	\$	160.6	\$	205.9	\$	80.3	0.50	\$	103.0	0.50
Total Public	\$	256.9	\$	368.6	\$	104.4		\$	135.5	
Private Debt Defaulted	\$	158.9	\$	227.6	\$	95.3	0.60	\$	136.6	0.60
Distressed	\$	265.0	\$	288.3	\$	198.8	0.75	\$	216.2	0.75
Total Public	\$	423.9	\$	515.9	\$	294.1		\$	352.8	
Total Public and Private	\$	680.8	\$	884.5	\$	398.5		\$	488.3	

Sources: Estimated by Professor Edward Altman, NYU Stern School of Business from Salomon Smith Barney's High Yield Bond Database, NYU Salomon Center Defaulted Bond and Bank Loan Database.

⁽¹⁾ For 12/31/01, we use a private/public ratio of 1.65.

⁽²⁾ For 9/15/02, we use a private/public ratio of 1.40.

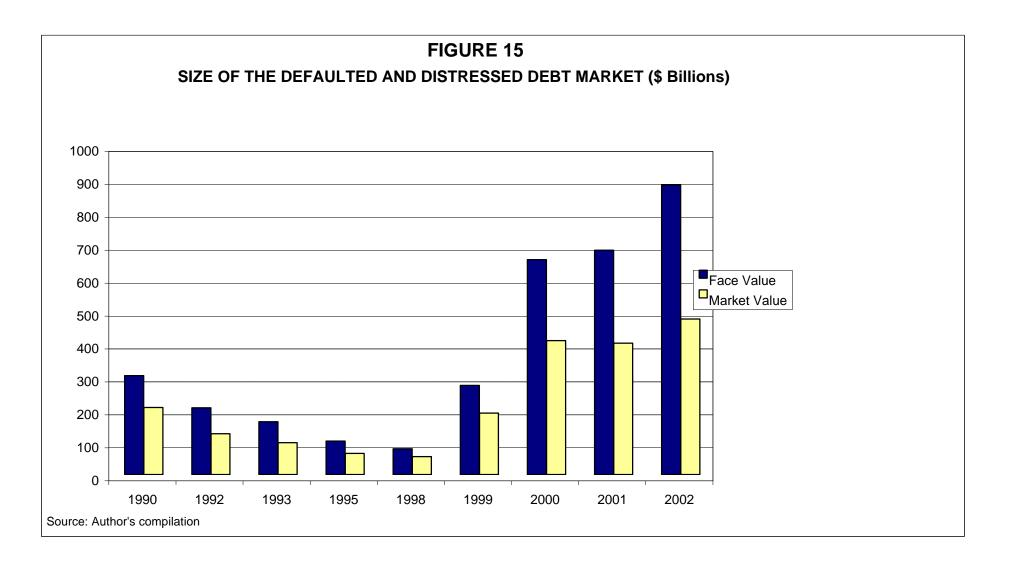


FIGURE 16

ANNUAL RETURNS, YIELDS AND SPREADS ON TEN-YEAR TREASURY (TREAS) AND HIGH YIELD (HY) BONDS (a) (1978 - 2002 Q3)

		RETURN(%)	PR	OMISED YIE	CLD(%)
YEAR	HY	TREAS	SPREAD	HY	TREAS	SPREAD
2002 - Q3	(9.30)	15.40	(24.70)	13.70	3.60	10.10
2001	5.44	4.01	1.43	12.31	5.04	7.27
2000	(5.68)	14.45	(20.13)	14.56	5.12	9.44
1999	1.73	(8.41)	10.14	11.41	6.44	4.97
1998	4.04	12.77	(8.73)	10.04	4.65	5.39
1997	14.27	11.16	3.11	9.20	5.75	3.45
1996	11.24	0.04	11.20	9.58	6.42	3.16
1995	22.40	23.58	(1.18)	9.76	5.58	4.18
1994	(2.55)	(8.29)	5.74	11.50	7.83	3.67
1993	18.33	12.08	6.25	9.08	5.80	3.28
1992	18.29	6.50	11.79	10.44	6.69	3.75
1991	43.23	17.18	26.05	12.56	6.70	5.86
1990	(8.46)	6.88	(15.34)	18.57	8.07	10.50
1989	1.98	16.72	(14.74)	15.17	7.93	7.24
1988	15.25	6.34	8.91	13.70	9.15	4.55
1987	4.57	(2.67)	7.24	13.89	8.83	5.06
1986	16.50	24.08	(7.58)	12.67	7.21	5.46
1985	26.08	31.54	(5.46)	13.50	8.99	4.51
1984	8.50	14.82	(6.32)	14.97	11.87	3.10
1983	21.80	2.23	19.57	15.74	10.70	5.04
1982	32.45	42.08	(9.63)	17.84	13.86	3.98
1981	7.56	0.48	7.08	15.97	12.08	3.89
1980	(1.00)	(2.96)	1.96	13.46	10.23	3.23
1979	3.69	(0.86)	4.55	12.07	9.13	2.94
1978	7.57	(1.11)	8.68	10.92	8.11	2.81
ARITHMET	ΓIC ANNUA	AL AVERAG	E:			
1078 2001	11 12	0.28	1 96	12 97	Q ()1	1 96

1978-2001 11.13 9.28

19/8-2001	11.13	9.28	1.80	12.87	8.01	4.80

COMPOUND ANNUAL AVERAGE:

1978-2001 10.50	8.62	1.88
-----------------	------	------

(a) End of year yields, except for 2002

Source: Salomon Smith Barney Inc.'s High Yield Composite Index.

2002 DEFAULTED CORPORATE STRAIGHT DEBT

Outstanding

		Coupon	Maturity	Amount	Default
Company	Bond Issue	(%)	Date	(\$ MM)	Date
AAI.Fostergrant Inc.	Guaranteed Senior Notes	10.750	7/15/2006	51.9	1/15/2002
Adelphia Business Solutions, Inc.	Senior Notes	12.250	9/1/2004	250.0	3/1/2002
Adelphia Business Solutions, Inc.	Senior Subordinated Notes	12.000	11/1/2007	300.0	3/27/2002
Adelphia Business Solutions, Inc. Adelphia Communications Corp.	Senior Discount Notes Senior Notes	13.000	4/15/2003	326.9 500.0	3/27/2002
Adelphia Communications Corp.	Senior Notes Senior Notes	10.250 10.250	11/1/2006 6/15/2011	500.0 1000.0	6/25/2002 6/25/2002
Adelphia Communications Corp.	Senior Notes	10.250	10/1/2010	750.0	6/25/2002
Adelphia Communications Corp.	Senior Notes	7.875	5/1/2009	300.0	6/25/2002
Adelphia Communications Corp.	Senior Notes	7.750	1/15/2009	300.0	6/25/2002
Adelphia Communications Corp.	Senior Notes	7.500	1/15/2004	100.0	6/25/2002
Adelphia Communications Corp.	Senior Notes	8.125	7/15/2003	150.0	6/25/2002
Adelphia Communications Corp.	Senior Notes	8.375	2/1/2008	299.4	6/25/2002
Adelphia Communications Corp.	Senior Notes	9.250	10/1/2002	325.0	6/25/2002
Adelphia Communications Corp. Adelphia Communications Corp.	Senior Notes Senior Notes	10.500 9.875	7/15/2004 3/1/2007	150.0 350.0	6/25/2002 6/25/2002
Adelphia Communications Corp.	Senior Notes Senior Notes	9.500	2/15/2004	31.8	6/25/2002
Adelphia Communications Corp.	Notes	9.875	3/1/2005	130.0	6/25/2002
Adelphia Communications Corp.	Senior Notes	8.375	12/15/2004	100.0	5/15/2002
Adelphia Communications Corp.	Senior Notes	8.875	1/15/2007	250.0	5/15/2002
Adelphia Communications Corp.	Senior Notes	9.375	11/15/2009	496.0	5/15/2002
Advanced Glassfiber Yarns LLC	Senior subordinated notes	9.875	1/15/2009	150.0	7/15/2002
Advantica Restaurant Group, Inc.	Senior Notes	11.250	1/15/2008	529.6	3/1/2002
AEI Resources, Inc.	Guaranteed Senior Notes	10.500	12/15/2005	200.0	2/28/2002
AEI Resources, Inc.	Senior Subordinated Notes	11.500	12/15/2006	150.0	2/28/2002
Aetna Industries, Inc.	Senior Notes Senior Notes	11.875	10/1/2006	85.0 150.0	2/11/2002 4/15/2002
Anchor Glass Container Corp. Anchor Glass Container Corp.	Senior Notes Senior Notes	11.250 9.875	4/1/2005 3/15/2008	150.0 50.0	4/15/2002 3/15/2002
Anker Coal Group Inc.	Senior secured secon priority notes series B	14.250	9/1/2007	92.5	4/1/2002
Archibald Candy, Corp.	Guaranteed Senior Notes	10.250	7/1/2004	170.0	1/1/2002
AT&T Canada Inc.	Senior unsecured notes	7.650	9/15/2006	998.6	9/15/2002
AT&T Canada Inc.	Senior unsecured notes	7.625	3/15/2005	250.0	9/15/2002
AT&T Canada Inc.	Senior unsecured notes	7.150	9/23/2004	96.0	9/15/2002
Atlantic Express Transportation Corp.	Company Guarantee	10.750	2/1/2004	120.0	8/1/2002
Atlantic Express Transportation Corp.	Company Guarantee	10.750	2/1/2004	120.0	8/1/2002
Atlantic Express Transportation Corp.	Company Guarantee	10.750	2/1/2004	120.0	8/1/2002
Avada Branda Inc.	Senior Subordinate Notes	11.750	6/15/2009	100.0	6/4/2002 6/1/2002
Avado Brands Inc./ Apple South BGF Industries	Senior Notes Senior Subordinated Notes	9.750 10.250	6/1/2006 1/15/2009	125.0 100.0	6/1/2002 7/16/2002
Budget Group, Inc.	Senior Notes	9.125	4/1/2006	400.0	4/1/2002
Carrier1 International S.A.	Senior rivies Senior unsecured notes	13.250	2/15/2009	160.0	2/12/2002
Carrier1 International S.A.	Senior unsecured notes	13.250	2/15/2009	160.0	2/12/2002
Century Communications	Senior Discount Notes	0.000	1/15/2008	605.0	6/10/2002
Century Communications	Senior Discount Notes	0.000	1/15/2008	605.0	6/10/2002
Century Communications	Senior Discount Notes	0.000	1/15/2008	605.0	6/10/2002
Century Communications	Senior Discount Notes	0.000	3/15/2003	444.0	6/10/2002
Century Communications	Senior Notes	9.500	3/1/2005	250.0	6/10/2002
Century Communications	Senior Notes	8.750 8.275	10/1/2007	225.0	6/10/2002
Century Communications Century Communications	Senior Notes Senior Notes	8.375 8.875	12/15/2007 1/15/2007	100.0 250.0	6/10/2002 5/15/2002
Century Communications	Senior Notes	8.375	11/15/2017	100.0	5/15/2002
Completel Europe, NV	Guaranteed Senior Notes	14.000	2/15/2009	147.5	5/30/2002
Condor Systems Ltd.	Company Guarantee	11.875	5/1/2009	99.9	7/29/2002
Conseco Inc.	Notes	8.750	2/9/2004	421.7	9/12/2002
Conseco Inc.	Company Guarantee	8.750	8/9/2006	366.3	9/12/2002
Conseco Inc.	Senior Notes	8.125	2/15/2003	95.3	9/12/2002
Conseco Inc.	Notes	6.400	2/10/2003	235.1	9/12/2002
Conseco Inc.	Company Guarantee	6.400	2/10/2004	44.8	9/12/2002
Contour Energy (Kelley) Contour Energy (Kelley)	Company Guarantee Company Guarantee	10.300 14.000	4/15/2003 10/15/2006	100.0 30.0	7/15/2002 7/15/2002
Contour Energy (Kelley)	Senior Subordinated Notes	10.375	10/15/2006	125.0	7/15/2002
Contour Energy (Kelley)	Company Guarantee	10.375	4/15/2003	125.0	7/15/2002
Contour Energy Company	Senior Secured Notes	14.000	4/15/2003	155.0	4/15/2002
Contour Energy Company	Senior Subordinated Notes	10.375	10/15/2006	125.0	4/15/2002
Covanta Energy Corp./Ogden	Senior unsecured debentures	9.250	3/1/2022	100.0	3/1/2002
Desa International, Inc.	Guaranteed Senior Notes	9.875	12/15/2007	130.0	1/8/2002
Diva Systems	Senior Discount Notes	12.625	3/1/2008	448.7	5/29/2002
Diva Systems	Senior Discount Notes	13.000	5/15/2006	47.0	5/29/2002
Diva Systems	Senior Discount Notes	13.000	5/15/2006	47.0	5/29/2002
Diva Systems Doe Run Resources Corp.	Senior Discount Notes Guaranteed Senior Notes	13.000 11.250	5/15/2006 3/15/2005	0.0 200.0	5/29/2002 3/15/2002
Doe Run Resources Corp. Doe Run Resources Corp.	Guaranteed Senior Notes Guaranteed Senior Notes	float	3/15/2003	55.0	3/15/2002
Doe Run Resources Corp.	Guaranteed Senior Notes Guaranteed Senior Notes	11.250	3/15/2005	50.0	3/15/2002
Doman Industries, Ltd. ^a	Senior Notes	8.750	3/15/2004	388.0	9/15/2002
•		020		- 30.0	

	2002 DEFAULTED CORPORATE STRAIGHT DEBT			Outstanding			
	2002 DEFAULTED CORFORATI	Coupon	Maturity	Amount	Default		
Company	Bond Issue	(%)	Date	(\$ MM)	Date		
Doman Industries, Ltd. ^a	Senior Notes	12.000	7/1/2004	160.0	9/15/2002		
Doman Industries, Ltd. ^a	Senior Notes	8.750	3/15/2004	388.0	3/15/2002		
Energis PLC	Senior unsecured notes	9.750	6/15/2009	200.0	3/15/2002		
Evenflo, Co.	Senior Notes	11.750	8/15/2006	110.0	2/15/2002		
Exide Technologies, Inc.	Senior Notes	10.000	4/15/2005	300.0	4/14/2002		
Flag Telecom Holdings, Ltd.	Senior Notes	8.250	1/30/2008	426.6	4/12/2002		
Flag Telecom Holdings, Ltd.	Senior Notes	11.675	3/30/2010	300.0	4/12/2002		
Flag Telecom Holdings, Ltd.	Senior Notes	8.250	1/30/1998	3.4	4/12/2002		
Florsheim Group, Inc.	Senior Notes	12.750	9/1/2002	18.5	3/1/2002		
Formica, Corp.	Senior Subordinated Notes	10.875	3/1/2009	215.0	3/5/2002		
Frontiervision/ Adelphia Comunications	Senior Discount Notes	11.875	9/15/2007	231.5	6/25/2002		
Frontiervision/ Adelphia Comunications	Senior Subordinated Notes	11.000	10/15/2006	200.0	6/25/2002		
Frontiervision/ Adelphia Comunications	Senior Discount Notes	11.875	9/15/2007	89.2	6/25/2002		
Galey & Lord, Inc.	Guaranteed Senior Notes	9.125	3/1/2008	299.5	2/19/2002		
Galey & Lord, Inc.	Senior Subordinated Notes	9.125	3/1/2008	0.5	2/19/2002		
Galey & Lord, Inc.	Senior Subordinated Notes	9.125	3/1/2008	0.5	2/19/2002		
Gaylord Container Corp.	Senior subordinated notes	9.875	2/15/2008	40.9	3/4/2002		
Gaylord Container Corp.	Senior unsecured subordinated notes	9.875	2/15/2008	40.9	3/4/2002		
Gaylord Container Corp.	Senior unsecured subordinated notes	9.750	6/15/2007	3.4	3/4/2002		
GenTek Inc	Company Guarantee	11.000	8/1/2009	200.0	8/1/2002		
Glasstech Holding Company	Senior Notes	12.750	7/1/2004	70.0	1/30/2002		
Global Crossing, Ltd.	Guaranteed Senior Notes	9.500	11/15/2009	1099.4	1/28/2002		
Global Crossing, Ltd.	Guaranteed Senior Notes	8.700	8/1/2007	998.1	1/28/2002		
Global Crossing, Ltd.	Guaranteed Senior Notes	9.125	11/15/2006	900.0	1/28/2002		
Global Crossing, Ltd.	Guaranteed Senior Notes	9.625	5/15/2008	800.0	1/28/2002		
Global Crossing, Ltd.	Notes	9.000	8/15/2021	100.0	1/28/2002		
Global Crossing, Ltd.	Notes	9.300	6/1/2004	20.0	1/28/2002		
Global Crossing, Ltd.	Senior Notes	8.700	8/1/2007	1.9	1/28/2002		
Global Crossing, Ltd.	Senior Notes	9.500	11/15/2009	0.6	1/28/2002		
Global Crossing, Ltd. / Frontier Corp	Notes	7.250	5/15/2004	300.0	1/28/2002		
Global Crossing, Ltd. / Frontier Corp	Notes	6.000	10/15/2003	200.0	1/28/2002		
Globix, Corp.	Senior Notes	13.000	5/1/2005	1.0	3/1/2002		
Globix, Corp.	Senior Notes	12.500	2/1/2010	600.0	2/1/2002		
Grant Geophysical Inc	Company Guarantee	9.750	2/15/2008	43.6	8/15/2002		
Heafner Tire Group, Inc.	Guaranteed Senior Notes	10.000	5/15/2008	150.0	3/26/2002		
Holley Pref Prod	Company Guarantee	12.250	9/15/2007	150.0	9/23/2002		
HQ Global Holdings, Inc.	Senior Notes	13.500	8/15/2007	125.0	3/13/2002		
HQ Global Holdings, Inc.	Senior Notes	13.500	8/15/2007	0.1	3/13/2002		
Hudson Respiratory Care, Inc.	Senior subordinated notes	9.125	4/15/2008	115.0	4/15/2002		
Insilco Holding, Co.	Guaranteed Senior Notes	12.000	8/15/2007	120.0	2/15/2002		
IT Group, Inc.	Guaranteed Senior Notes	11.250	4/1/2009	225.0	1/16/2002		
ITC DeltaCom, Inc.	Senior Notes	8.875	3/1/2008	160.0	6/25/2002		
ITC DeltaCom, Inc.	Senior Notes	11.000	6/1/2007	130.0	6/25/2002		
ITC DeltaCom, Inc.	Senior Notes	9.750	11/15/2008	125.0	5/14/2002		
Kaiser Aluminum Corp.	Senior Notes	9.875	2/15/1949	177.0	2/12/2002		
Kaiser Aluminum Corp.	Senior Notes	10.875	10/15/2006	175.0	2/12/2002		
Kaiser Aluminum Corp.	Senior Notes	10.875	10/15/2006	50.0	2/12/2002		
Kaiser Aluminum Corp.	Senior Subordinated Notes	12.750	2/1/2003	400.0	2/1/2002		
Kasper ASL, Ltd.	Senior Notes	13.000	3/31/2004	110.0	2/5/2002		
Kmart, Corp.	Senior Notes	9.875	6/15/2008	430.0	1/22/2002		
Kmart, Corp.	Senior Notes	9.375	2/1/2006	400.0	1/22/2002		

Company		2002 DEFAULTED CORPORATES	STRAIGHT DERT		Outstanding	
Semire Corp. Semire Notes 7,5% 21,1204 500, 0 12,122002 12,122003 12,12200		2002 DEFAULTED CORTORATE S	Coupon	Maturity	Amount	Default
Kamer, Corp. Senior Notes 8.75 12/12/08/2 3000 11/22/08/2 Kamer, Corp. Senior Notes 7.75 10/12/01 2000 11/22/08/2 Kamer, Corp. Senior Notes 1.75 10/12/01 2000 11/22/09/2 Kamer, Corp. Senior Notes 1.50 31/12/02 1000 11/22/09/2 Kamer, Corp. Senior Notes 8.75 71/12/02 1000 11/22/09/2 Kamer, Corp. Senior Notes 8.80 71/12/09 6.6 12/22/09/2 Kamer, Corp. Pear Time Certificates 8.90 11/20/09 6.5 12/20/00 Kamer, Corp. Pear Time Certificates 8.90 11/20/09 6.5 12/20/00 Kamer, Corp. Notes 8.80 12/12/09/10 2.6 12/20/00 Kamer, Corp. Notes 8.90 11/20/09/10 2.0 11/20/00 Kamer, Corp. Notes 9.40 11/20/09/10 2.0 11/20/00 Kamer, Corp. Notes 9.70 11/20/2	Company	Bond Issue	(%)	Date	(\$ MM)	Date
Kmart, Corp. Notes \$1,250 12/12/00% 2000 11/22/00% Kmart, Corp. Pass Thra Cerificates \$5.40 11/22/01 12.81 11/22/01 Kmart, Corp. Pass Thra Cerificates \$5.50 11/20/22 100.00 11/22/02 Kmart, Corp. Senior Notes \$3.50 11/20/22 100.00 11/22/02 Kmart, Corp. Senior Secured Notes \$8.90 71/20/22 100.00 11/22/02 Kmart, Corp. Pass Thra Cerificates \$3.90 71/20/22 65.4 11/22/02 Kmart, Corp. Pass Thra Cerificates \$3.90 71/20/22 65.4 11/22/00 Kmart, Corp. Pass Thra Cerificates \$3.90 71/20/20 65.4 11/22/00 Kmart, Corp. Pass Thra Cerificates \$4.90 71/20/20 65.4 11/22/00 Kmart, Corp. Pass Thra Cerificates \$4.90 11/20/20 65.4 11/22/00 Kmart, Corp. Notes \$4.90 11/20/20 60.0 11/20/20 10.0 11/22/00	· •					
Kmart, Corp. Semior Notes 7.750 101/2012 2000 1/22/2012 Kmart, Corp. Pasa Thra Certificates 8.50 31/2008 1000 11/22/2012 Kmart, Corp. Semior Notes 8.25 11/10/202 1000 11/22/202 Kmart, Corp. Semior Notes 8.80 71/10/201 106 11/22/202 Kmart, Corp. Pasa Thro Certificates 8.80 17/20/200 6.63 11/22/200 Kmart, Corp. Pasa Thro Certificates 9.50 17/20/200 6.53 11/22/200 Kmart, Corp. Pasa Thro Certificates 9.50 17/20/200 6.53 11/22/200 Kmart, Corp. Cust Certificates 9.50 17/20/200 6.53 11/22/200 Kmart, Corp. Notes 9.50 17/20/200 6.53 11/22/200 Kmart, Corp. Notes 9.50 17/20/200 6.03 11/22/200 Kmart, Corp. Notes 9.80 11/24/200 10 11/22/200 Kmart, Corp. Notes <td>· •</td> <td></td> <td></td> <td></td> <td></td> <td></td>	· •					
Kmart, Corp. Pass Thur Certificates 8.56 1.22012 1.230 1.22012 1.00 1.22022 Kmart, Corp. Senior Notes 8.35 11/1022 100 11/2020 Kmart, Corp. Senior Notes 8.35 11/1022 100 11/2020 Kmart, Corp. Pass Thru Certificates 9.30 11/2020 68.4 11/2020 Kmart, Corp. Pas Thru Certificates 9.30 11/2070 68.3 11/2020 Kmart, Corp. Pas Thru Certificates 9.00 11/2070 28.0 11/2020 Kmart, Corp. Oxfor 8.50 11/2070 28.0 11/2020 Kmart, Corp. Oxfor 8.00 11/2070 28.0 11/2020 Kmart, Corp. Oxfor 8.00 11/2070 29.0 11/2020 Kmart, Corp. Oxfor 9.40 11/2070 29.0 11/2200 Kmart, Corp. Oxfor Notes 1.50 11/2200 1.0 11/2200 Kmart, Corp. Oxfor	· •					
Kmart, Corp. Senior Notes 8.25 of 11/2026 100.00 12/2000 Kmart, Corp. Senior Notes 8.375 71/2022 100.0 12/2000 Kmart, Corp. Senior Notes 8.375 71/2020 100.0 12/2000 Kmart, Corp. Pass Thru Certificates 9.780 15/2020 68.4 11/22000 Kmart, Corp. Pass Thru Certificates 9.780 15/2020 68.4 11/22000 Kmart, Corp. Pass Thru Certificates 9.90 75/2010 68.3 11/22000 Kmart, Corp. Notes 8.90 11/2010 22.0 12/22002 Kmart, Corp. Notes 8.80 121/1021 22.0 12/22002 Kmart, Corp. Notes 8.90 11/22018 20.0 12/22002 Kmart, Corp. Notes 8.70 11/22008 20.0 12/22002 Kmart, Corp. Notes 8.70 11/22008 10.0 12/22002 Kmart, Corp. Notes 8.70 11/22008	Kmart, Corp.					
Kmart, Corp. Senior Notes 8,75 (1)2022 100 (1)22/902 Kmart, Corp. Senior Notes 8,76 (1)2102 100 (1)22/902 Kmart, Corp. Senior Secured Notes 8,800 (1)2101 9.6 (1)22/902 Kmart, Corp. Pas Thru Certificates 9,80 (1)22/902 8.3 (1)22/902 Kmart, Corp. Pas Thru Certificates 8,90 (1)20/902 13,200 6.5 (2)2/902 Kmart, Corp. Lease Certificates 8,90 (1)21/903 12/10/903 2.0 (1)22/902 Kmart, Corp. Notes 8,60 (1)21/903 12/10/903 2.0 (1)22/902 Kmart, Corp. Notes 9,40 (1)21/903 10/12/901 2.0 (1)22/902 Kmart, Corp. Notes 9,40 (1)21/903 10/12/901 2.0 (1)22/902 Kmart, Corp. Notes 8,70 (1)20/902 10 (1)22/902 10 (1)22/902 Kmart, Corp. Notes 8,90 (1)11/20/90 10 (1)22/902 10 (1)22/902 Kmart, Corp. Notes 8,90 (1)1/20/90 11/20/20/90 10 (1)22/902 Kmart, Corp. Note 8,90 (1)1/20/90 11/20/20/90	Kmart, Corp.					
Kmart, Corp. Senior Notore 8,80 71,102 100 11,2200 Kmart, Corp. Emor Secure Notes 8,90 11,5200 8.0 11,2200 Kmart, Corp. Pas Thru Certificates 9,70 11,2000 68.4 11,2200 Kmart, Corp. Pas Thru Certificates 6,90 17,201 68.3 11,2200 Kmart, Corp. Note 8,90 12,1021 22.0 12,2200 Kmart, Corp. Note 8,70 71,200 20.0 12,2200 Kmart, Corp. Note 8,70 71,2101 11.0 12,2200 Kmart, Corp. Note 8,20 11,1/201 10.0 12,2200 Kmart, Corp. Note 8,20 11,1/201 10.0 12,2200	· •					
Kmart, Corp. Senior Secured Notes 8,800 71/12010 9.6 12/22002 Kmart, Corp. Pas Thruc Certificates 9,350 12/22002 6.8 12/22002 Kmart, Corp. Pas Thruc Certificates 9,350 12/22002 6.84 12/22002 Kmart, Corp. Leas Certificates 6,000 11/12008 28.6 12/22002 Kmart, Corp. Notes 8,850 12/15/2011 22.0 12/22002 Kmart, Corp. Notes 8,850 12/15/2011 22.0 12/22002 Kmart, Corp. Notes 7,770 7/22/2012 20.0 12/22002 Kmart, Corp. Notes 7,770 7/22/2002 20.0 12/22002 Kmart, Corp. Notes 7,770 7/22/2002 20.0 12/22002 Kmart, Corp. Notes 7,550 11/12003 10.0 12/22002 Kmart, Corp. Notes 2,900 12/12/2002 11/12003 10.0 12/22002 Kmart, Corp. Notes 2,900	Kmart, Corp.					
Kmart, Corp. Pas Thruc Certificates 9,780 11/20020 8.20 12/20020 Kmart, Corp. Pas Thruc Certificates 8,990 17/5100 6.53 12/20020 Kmart, Corp. Lease Certificates 6,000 11/2008 28.6 12/20020 Kmart, Corp. Notes 8,900 12/10201 22.0 12/2002 Kmart, Corp. Notes 9,40 11/12018 20.9 11/22002 Kmart, Corp. Notes 9,40 11/12018 20.9 11/22002 Kmart, Corp. Notes 8,190 11/124003 10.0 11/22002 Kmart, Corp. Notes 8,190 11/124003 10.0 11/22002 Kmart, Corp. Notes 8,190 11/124003 10.0 11/22002 Kmart, Corp. Notes 8,20 11/17103 10.0 11/22002 Kmart, Corp. Notes 3,30 71/31002 9.0 11/22002 Kmart, Corp. Notes 3,30 71/12002 9.0 <th< td=""><td>· •</td><td></td><td></td><td></td><td></td><td></td></th<>	· •					
Kmart, Corp. Pas Flran Certificates 9,350 12/20/001 68.4 11/22/002 Kmart, Corp. Leas Certificates 6,000 11/12/008 28.6 11/22/002 Kmart, Corp. Notes 8,960 12/10/201 22.0 12/22/002 Kmart, Corp. Notes 8,850 12/15/2011 22.0 12/22/002 Kmart, Corp. Notes 9,440 71/22/012 20.0 12/22/002 Kmart, Corp. Notes 7,770 71/22/002 20.0 12/22/002 Kmart, Corp. Notes 7,550 11/12/103 10.0 12/22/002 Kmart, Corp. Notes 7,550 11/12/104 11.0 12/22/002 Kmart, Corp. Notes 9,900 12/12/003 10.0 12/22/002 Kmart, Corp. Notes 7,330 73/11/204 10.0 12/22/002 Kmart, Corp. Notes 7,330 73/11/204 9.0 12/22/002 Kmart, Corp. Notes 7,20 65/25/002 7.5						
Kmart, Corp. Pas Thra Certificates 8,990 7/5/2010 65.3 1/22/2002 Kmart, Corp. Notes 8,600 1/10/2019 2.20 1/22/2002 Kmart, Corp. Notes 8,860 1/21/2011 2.20 1/22/2002 Kmart, Corp. Notes 9,440 71/2018 2.0 1/22/2002 Kmart, Corp. Notes 9,440 71/2018 2.0 1/22/2002 Kmart, Corp. Notes 8,190 11/24/2003 1.0 1/22/2002 Kmart, Corp. Notes 8,50 11/12/2003 1.0 1/22/2002 Kmart, Corp. Notes 9,00 11/12/2003 1.0 1/22/2002 Kmart, Corp. Notes 9,00 11/12/2003 1.0 1/22/2002 Kmart, Corp. Notes 7,30 7/31/2002 9.0 1/22/2002 Kmart, Corp. Notes 8,20 11/2003 6 1/22/2002 Kmart, Corp. Notes 9,00 12/2003 6 1/22/2002	· •					
Kmart, Corp. Lesse Certificates 6,000 11/2008 28,6 12/22002 Kmart, Corp. Notes 8,860 12/16/2011 22,0 12/22002 Kmart, Corp. Notes 8,850 12/15/2011 22,0 12/22002 Kmart, Corp. Notes 7,770 77/22002 20,0 12/22002 Kmart, Corp. Notes 8,190 11/24/2003 16,0 12/22002 Kmart, Corp. Notes 8,200 11/12013 10,0 12/22002 Kmart, Corp. Notes 8,900 11/12013 10,0 12/22002 Kmart, Corp. Notes 8,900 11/12012 10,0 12/22002 Kmart, Corp. Notes 8,100 12/16/2002 10,0 12/22002 Kmart, Corp. Notes 7,720 65/2002 7,5 12/22002 Kmart, Corp. Notes 3,80 11/24/2003 6,0 12/22002 Kmart, Corp. Notes 3,70 71/200 6,0 12/22002	· •					
Kmart, Corp. Notes 8,960 12/10/2019 22,00 12/20/2002 Kmart, Corp. Notes 9,440 71/2018 20 12/20/2002 Kmart, Corp. Notes 7,770 7/12/2002 20 12/2002 Kmart, Corp. Notes 8,190 11/24/2003 16 12/2002 Kmart, Corp. Notes 8,290 11/12/103 10 12/22/2002 Kmart, Corp. Notes 8,200 11/12/103 10 12/22/2002 Kmart, Corp. Notes 8,200 11/12/2033 10 12/22/2002 Kmart, Corp. Notes 3,800 12/12/2002 12/22/2002 Kmart, Corp. Notes 7,300 73/16/2002 9 12/22/2002 Kmart, Corp. Notes 7,200 73/16/2002 7.0 12/22/2002 Kmart, Corp. Notes 7,200 73/16/2002 7.0 12/22/2002 Kmart, Corp. Notes 3,200 11/12/2003 6.0 12/22/2002 <	· · · · ·					
Kmart, Corp. Notes 8,850 12,15/2012 22,000 Kmart, Corp. Notes 7,770 71/2018 20 12,22002 Kmart, Corp. Notes 7,770 71/2002 20 12,22002 Kmart, Corp. Notes 8,190 11/24/2003 16.0 122,2002 Kmart, Corp. Notes 8,290 111/24/2003 16.0 122,2002 Kmart, Corp. Notes 8,000 121/2002 10.0 122,2002 Kmart, Corp. Notes 3,730 73,172/002 9.0 122,2002 Kmart, Corp. Notes 7,30 73,172/002 9.0 122,2002 Kmart, Corp. Notes 7,30 73,172/002 7.5 122,2002 Kmart, Corp. Notes 7,740 71/62002 7.5 122,2002 Kmart, Corp. Notes 8,200 11/24/2003 6.0 122,2002 Kmart, Corp. Notes 8,20 11/24/2003 6.0 122,2002 Kmart, Corp.	•					
Kmart, Corp. Notes 9,440 71/12018 20,9 12/22002 Kmart, Corp. Notes 8,190 11/34/2003 16.0 12/22002 Kmart, Corp. Notes 8,190 11/34/2003 16.0 12/22002 Kmart, Corp. Notes 9,000 121/12002 10.0 12/22002 Kmart, Corp. Notes 9,000 121/16/2002 10.0 12/22002 Kmart, Corp. Notes 3,300 71/31/26002 9.0 12/22002 Kmart, Corp. Notes 7,720 66/25/2002 7.5 12/22002 Kmart, Corp. Notes 7,720 66/25/2002 7.5 12/22002 Kmart, Corp. Notes 7,740 67/25/2002 7.5 12/22002 Kmart, Corp. Notes 8,200 11/24/2003 6.0 12/22002 Kmart, Corp. Notes 8,200 11/24/2003 6.0 12/22002 Kmart, Corp. Notes 8,200 11/24/2003 6.0 12/22002	· •					
Kmart, Corp. Notes 8,190 11/24/2002 20.0 12/22/2002 Kmart, Corp. Notes 8,190 11/24/2003 1.0 1/22/2002 Kmart, Corp. Notes 7,550 7/27/2004 1.0 1/22/2002 Kmart, Corp. Notes 9,000 12/17/2012 1.0 1/22/2002 Kmart, Corp. Notes 9,000 12/17/2012 1.0 1/22/2002 Kmart, Corp. Notes 7,30 7/31/2002 9.0 1/22/2002 Kmart, Corp. Notes 7,30 6/25/2002 7.5 1/22/2002 Kmart, Corp. Notes 7,40 7/16/2002 7.0 1/22/2002 Kmart, Corp. Notes 8,20 11/24/2003 6.0 1/22/2002 Kmart, Corp. Notes 8,20 11/24/2003 6.0 1/22/2002 Kmart, Corp. Notes 8,20 11/24/2003 6.0 1/22/2002 Kmart, Corp. Notes 8,25 11/26/2004 5.0 1/22/2002	· · · · ·					
Kmart, Corp. Notes 8,190 11/24/2003 16.0 12/22/002 Kmart, Corp. Notes 7,550 72/17/004 11.0 12/22/002 Kmart, Corp. Notes 8,920 11/12/03 10.0 12/22/002 Kmart, Corp. Notes 8,000 12/12/2002 10.0 12/22/002 Kmart, Corp. Notes 3,30 73/12/002 10.0 12/22/002 Kmart, Corp. Notes 7,730 60/25/002 7.5 12/22/002 Kmart, Corp. Notes 7,790 60/25/002 7.0 12/22/002 Kmart, Corp. Notes 8,200 11/24/003 6.0 12/22/002 Kmart, Corp. Notes 9,00 11/24/003 6.0 12/22/002 Kmart, Corp. Notes 9,00 11/25/003 6.0 12/22/002 Kmart, Corp. Notes 8,20 11/25/003 6.0 12/22/002 Kmart, Corp. Notes 8,250 11/20/206 5.0 12/22/002	•					
Kmart, Corp. Notes 7.550 7.17/2004 1.0 1.22/2002 Kmart, Corp. Notes 8.250 111/2013 1.00 1.22/2002 Kmart, Corp. Notes 9.000 121/2020 1.00 1.22/2002 Kmart, Corp. Notes 7.330 7.31/2002 7.9 1.22/2002 Kmart, Corp. Notes 7.730 675/2002 7.5 1.22/2002 Kmart, Corp. Notes 7.790 7.16/2002 7.5 1.22/2002 Kmart, Corp. Notes 8.200 11/24/2003 6.0 1.22/2002 Kmart, Corp. Notes 8.200 11/24/2003 6.0 1.22/2002 Kmart, Corp. Notes 8.200 11/24/2003 6.0 1.22/2002 Kmart, Corp. Notes 8.250 11/15/2006 5.0 1/22/2002 Kmart, Corp. Notes 8.250 11/15/2006 5.0 1/22/2002 Kmart, Corp. Notes 8.130 11/26/2004 5.0 1/22/2002	· •					
Kmart, Corp. Notes 8.920 111/2013 10.0 1/22/2002 Kmart, Corp. Notes 9.00 121/2002 10.0 1/22/2002 Kmart, Corp. Notes 3.10 121/62/2002 9.0 1/22/2002 Kmart, Corp. Notes 7.730 7/31/2002 9.9 1/22/2002 Kmart, Corp. Notes 7.740 7/16/2002 7.0 1/22/2002 Kmart, Corp. Notes 3.00 11/21/2003 6.0 1/22/2002 Kmart, Corp. Notes 3.00 11/21/2003 6.0 1/22/2002 Kmart, Corp. Notes 3.00 11/21/2003 6.0 1/22/2002 Kmart, Corp. Notes 8.280 11/15/2006 5.0 1/22/2002 Kmart, Corp. Notes 8.280 11/15/2006 5.0 1/22/2002 Kmart, Corp. Notes 8.170 11/24/2003 5.0 1/22/2002 Kmart, Corp. Notes 8.130 11/24/2003 5.0 1/22/2002	· •					
Kmart, Corp. Notes 9,000 12/1/2002 10.0 12/22/002 Kmart, Corp. Notes 8,100 12/16/2002 10.0 12/22/002 Kmart, Corp. Notes 7,330 7/31/2002 7.5 1/22/2002 Kmart, Corp. Notes 7,490 67/2002 7.5 1/22/2002 Kmart, Corp. Notes 8,200 11/24/2003 6.0 1/22/2002 Kmart, Corp. Notes 8,200 11/24/2003 6.0 1/22/2002 Kmart, Corp. Notes 8,200 11/15/2006 6.0 1/22/2002 Kmart, Corp. Notes 8,230 11/15/2006 5.0 1/22/2002 Kmart, Corp. Notes 8,230 11/15/2006 5.0 1/22/2002 Kmart, Corp. Notes 8,230 11/15/2006 5.0 1/22/2002 Kmart, Corp. Notes 8,170 11/26/2003 5.0 1/22/2002 Kmart, Corp. Notes 7,720 7/8/2002 5.0 1/22/2002 <td>· •</td> <td></td> <td></td> <td></td> <td></td> <td></td>	· •					
Kmart, Corp. Notes 8.100 1216/2002 10.0 1222/2002 Kmart, Corp. Notes 7.330 7/31/2002 99 1/22/2002 Kmart, Corp. Notes 7.720 6/25/2002 7.5 1/22/2002 Kmart, Corp. Notes 8.200 11/24/2003 6.0 1/22/2002 Kmart, Corp. Notes 9.000 12/12/2003 6.0 1/22/2002 Kmart, Corp. Notes 7.740 6/25/2002 6.0 1/22/2002 Kmart, Corp. Notes 8.280 11/15/2006 5.0 1/22/2002 Kmart, Corp. Notes 8.270 11/25/2004 5.0 1/22/2002 Kmart, Corp. Notes 8.170 11/25/2004 5.0 1/22/2002 Kmart, Corp. Notes 8.130 12/16/2003 5.0 1/22/2002 Kmart, Corp. Notes 7.70 1/8/2002 5.0 1/22/2002 Kmart, Corp. Notes 7.50 7/24/2002 3.0 1/22/2002						
Kmart, Corp. Notes 7,330 7,312002 9,9 1/22/2002 Kmart, Corp. Notes 7,70 625/2002 7,5 1/22/2002 Kmart, Corp. Notes 7,400 1/16/2002 7,0 1/22/2002 Kmart, Corp. Notes 8,200 11/24/2003 6,0 1/22/2002 Kmart, Corp. Notes 7,740 625/2002 6,0 1/22/2002 Kmart, Corp. Notes 8,280 11/15/2006 5,0 1/22/2002 Kmart, Corp. Notes 8,280 11/15/2006 5,0 1/22/2002 Kmart, Corp. Notes 8,170 11/26/2004 5,0 1/22/2002 Kmart, Corp. Notes 8,170 11/26/2004 5,0 1/22/2002 Kmart, Corp. Notes 8,170 11/24/2003 5,0 1/22/2002 Kmart, Corp. Notes 7,50 7/28/2002 5,0 1/22/2002 Kmart, Corp. Notes 7,50 7/24/2002 3,0 1/22/2002						
Kmart, Corp. Notes 7.720 6/25/2002 7.5 1/12/2002 Kmart, Corp. Notes 8.200 1/12/2003 6.0 1/22/2002 Kmart, Corp. Notes 8.200 1/12/2003 6.0 1/22/2002 Kmart, Corp. Notes 7.740 6/25/2002 6.0 1/22/2002 Kmart, Corp. Notes 8.280 1/11/5/2006 5.0 1/22/2002 Kmart, Corp. Notes 8.280 1/11/6/2004 5.0 1/22/2002 Kmart, Corp. Notes 8.10 1/12/6/2003 5.0 1/22/2002 Kmart, Corp. Notes 8.130 1/26/2003 5.0 1/22/2002 Kmart, Corp. Notes 7.720 7/8/2002 5.0 1/22/2002 Kmart, Corp. Notes 7.720 7/8/2002 5.0 1/22/2002 Kmart, Corp. Notes 7.750 7/8/2002 3.0 1/22/2002 Kmart, Corp. Notes 7.760 7/12/2002 3.0 1/22/2002	Kmart, Corp.	Notes				
Kmart, Corp. Notes 7.490 71.62/2002 7.0 1/22/2002 Kmart, Corp. Notes 8.200 11/24/2003 6.0 1/22/2002 Kmart, Corp. Notes 9.000 12/12/2013 6.0 1/22/2002 Kmart, Corp. Notes 7.740 6/25/2002 6.0 1/12/2002 Kmart, Corp. Notes 8.280 11/15/2006 5.0 12/22/002 Kmart, Corp. Notes 8.250 11/20/2006 5.0 12/22/002 Kmart, Corp. Notes 8.130 12/16/2004 5.0 12/22/002 Kmart, Corp. Notes 8.130 12/16/2003 5.0 12/22/002 Kmart, Corp. Notes 7.750 7/8/2002 5.0 12/22/002 Kmart, Corp. Notes 7.750 7/28/2004 5.0 12/22/002 Kmart, Corp. Notes 7.760 7/22/2002 3.0 12/22/002 Kmart, Corp. Notes 7.750 7/12/2002 3.0 12/22/002 <td>Kmart, Corp.</td> <td>Notes</td> <td></td> <td></td> <td></td> <td></td>	Kmart, Corp.	Notes				
Kmart, Corp. Notes 8.200 11/24/2003 6.0 1/22/2002 Kmart, Corp. Notes 9.000 12/1/2002 6.0 1/22/2002 Kmart, Corp. Notes 8.280 11/1/5/2006 5.0 1/22/2002 Kmart, Corp. Notes 8.250 11/20/2006 5.0 1/22/2002 Kmart, Corp. Notes 8.130 11/26/2004 5.0 1/22/2002 Kmart, Corp. Notes 8.130 12/16/2003 5.0 1/22/2002 Kmart, Corp. Notes 8.130 12/16/2003 5.0 1/22/2002 Kmart, Corp. Notes 7.720 7/82004 5.0 1/22/2002 Kmart, Corp. Notes 7.50 7/28/2004 5.0 1/22/2002 Kmart, Corp. Notes 8.180 11/24/2003 4.0 1/22/2002 Kmart, Corp. Notes 7.50 7/24/2002 3.0 1/22/2002 Kmart, Corp. Notes 7.50 7/12/2002 3.0 1/22/2002	•					
Kmart, Corp. Notes 9,000 12/1/2003 6.0 1/22/2002 Kmart, Corp. Notes 7,740 625/2002 6.0 1/22/2002 Kmart, Corp. Notes 8,280 11/15/2006 5.0 1/22/2002 Kmart, Corp. Notes 8,170 11/26/2004 5.0 1/22/2002 Kmart, Corp. Notes 8,130 11/26/2003 5.0 1/22/2002 Kmart, Corp. Notes 8,130 12/16/2003 5.0 1/22/2002 Kmart, Corp. Notes 7,20 7/8/2002 5.0 1/22/2002 Kmart, Corp. Notes 7,540 7/28/2004 5.0 1/22/2002 Kmart, Corp. Notes 7,540 7/28/2004 5.0 1/22/2002 Kmart, Corp. Notes 7,500 7/24/2002 3.0 1/22/2002 Kmart, Corp. Notes 7,500 7/24/2002 3.0 1/22/2002 Kmart, Corp. Notes 7,500 7/1/2002 3.0 1/22/2002	· •					
Kmart, Corp. Notes 7.740 6/25/2002 6.0 1/22/2002 Kmart, Corp. Notes 8.280 11/15/2006 5.0 1/22/2002 Kmart, Corp. Notes 8.250 11/20/2004 5.0 1/22/2002 Kmart, Corp. Notes 8.170 11/26/2004 5.0 1/22/2002 Kmart, Corp. Notes 7.720 7/82/2002 5.0 1/22/2002 Kmart, Corp. Notes 7.750 7/82/2002 5.0 1/22/2002 Kmart, Corp. Notes 7.540 7/28/2004 5.0 1/22/2002 Kmart, Corp. Notes 7.540 7/28/2002 5.0 1/22/2002 Kmart, Corp. Notes 7.760 7/22/2002 3.0 1/22/2002 Kmart, Corp. Notes 7.500 7/24/2002 3.0 1/22/2002 Kmart, Corp. Notes 7.500 7/12/2002 3.0 1/22/2002 Kmart, Corp. Notes 7.750 7/12/200 3.0 1/22/2002	Kmart, Corp.	Notes				
Kmart, Corp. Notes 8.280 11/15/2006 5.0 1/22/2002 Kmart, Corp. Notes 8.250 11/26/2004 5.0 1/22/2002 Kmart, Corp. Notes 8.130 12/16/2003 5.0 1/22/2002 Kmart, Corp. Notes 7.720 7/8/2002 5.0 1/22/2002 Kmart, Corp. Notes 7.720 7/8/2002 5.0 1/22/2002 Kmart, Corp. Notes 7.750 7/8/2002 5.0 1/22/2002 Kmart, Corp. Notes 7.760 7/22/002 3.0 1/22/2002 Kmart, Corp. Notes 7.760 7/24/2002 3.0 1/22/2002 Kmart, Corp. Notes 7.750 7/24/2002 3.0 1/22/2002 Kmart, Corp. Notes 7.470 7/31/2002 3.0 1/22/2002 Kmart, Corp. Notes 7.750 7/1/2002 3.0 1/22/2002 Kmart, Corp. Notes 7.750 7/1/2002 2.0 1/22/2002 <tr< td=""><td>· •</td><td></td><td></td><td></td><td></td><td></td></tr<>	· •					
Kmart, Corp. Notes 8.250 11/20/2006 5.0 1/22/2002 Kmart, Corp. Notes 8.170 11/26/2004 5.0 1/22/2002 Kmart, Corp. Notes 8.130 12/16/2003 5.0 1/22/2002 Kmart, Corp. Notes 7.720 7/8/2002 5.0 1/22/2002 Kmart, Corp. Notes 7.540 7/8/2004 5.0 1/22/2002 Kmart, Corp. Notes 8.180 11/24/2003 4.0 1/22/2002 Kmart, Corp. Notes 7.760 7/12/2002 3.0 1/22/2002 Kmart, Corp. Notes 7.760 7/24/2002 3.0 1/22/2002 Kmart, Corp. Notes 7.500 7/24/2002 3.0 1/22/2002 Kmart, Corp. Notes 7.760 7/12/2002 3.0 1/22/2002 Kmart, Corp. Notes 7.750 7/11/2002 3.0 1/22/2002 Kmart, Corp. Notes 7.750 7/12/2002 1/22/2002 Km						
Kmart, Corp. Notes 8.170 11/26/2004 5.0 1/22/2002 Kmart, Corp. Notes 8.130 12/16/2003 5.0 1/22/2002 Kmart, Corp. Notes 7.720 7/8/2004 5.0 1/22/2002 Kmart, Corp. Notes 7.540 7/28/2004 5.0 1/22/2002 Kmart, Corp. Notes 8.180 11/24/2003 4.0 1/22/2002 Kmart, Corp. Notes 7.760 7/2/2002 3.0 1/22/2002 Kmart, Corp. Notes 7.500 7/3/2002 3.0 1/22/2002 Kmart, Corp. Notes 7.470 7/31/2002 3.0 1/22/2002 Kmart, Corp. Notes 7.470 7/31/2002 3.0 1/22/2002 Kmart, Corp. Notes 7.760 7/1/2006 2.0 1/22/2002 Kmart, Corp. Notes 7.790 7/1/2002 2.0 1/22/2002 Kmart, Corp. Notes 7.390 7/30/2003 1.5 1/22/2002 <t< td=""><td>•</td><td></td><td></td><td></td><td></td><td></td></t<>	•					
Kmart, Corp. Notes 8.130 12/16/2003 5.0 1/22/2002 Kmart, Corp. Notes 7.720 7/8/2002 5.0 1/22/2002 Kmart, Corp. Notes 7.540 7/28/2004 5.0 1/22/2002 Kmart, Corp. Notes 8.180 11/24/2003 4.0 1/22/2002 Kmart, Corp. Notes 7.500 7/24/2002 3.0 1/22/2002 Kmart, Corp. Notes 7.500 7/24/2002 3.0 1/22/2002 Kmart, Corp. Notes 7.500 7/24/2002 3.0 1/22/2002 Kmart, Corp. Notes 7.500 7/31/2002 3.0 1/22/2002 Kmart, Corp. Notes 7.760 7/11/2002 3.0 1/22/2002 Kmart, Corp. Notes 7.750 7/11/2002 2.0 1/22/2002 Kmart, Corp. Notes 7.750 7/10/2002 2.0 1/22/2002 Kmart, Corp. Notes 7.390 7/30/2003 1.5 1/22/2002	•					
Kmart, Corp. Notes 7.720 7/8/2002 5.0 1/22/2002 Kmart, Corp. Notes 7.540 7/28/2004 5.0 1/22/2002 Kmart, Corp. Notes 8.180 11/24/2003 4.0 1/22/2002 Kmart, Corp. Notes 7.760 7/2/2002 3.0 1/22/2002 Kmart, Corp. Notes 7.500 7/24/2002 3.0 1/22/2002 Kmart, Corp. Notes 7.470 7/31/2002 3.0 1/22/2002 Kmart, Corp. Notes 7.470 7/31/2002 3.0 1/22/2002 Kmart, Corp. Notes 7.760 7/1/2002 3.0 1/22/2002 Kmart, Corp. Notes 7.750 7/1/2002 2.0 1/22/2002 Kmart, Corp. Notes 7.750 7/1/2002 2.0 1/22/2002 Kmart, Corp. Notes 7.790 7/8/2004 2.0 1/22/2002 Kmart, Corp. Notes 8.260 11/20/2006 1.5 1/22/2002	•					
Kmart, Corp. Notes 7.540 7/28/2004 5.0 1/22/2002 Kmart, Corp. Notes 8.180 11/24/2003 4.0 1/22/2002 Kmart, Corp. Notes 7.760 7/2/2002 3.0 1/22/2002 Kmart, Corp. Notes 7.500 7/24/2002 3.0 1/22/2002 Kmart, Corp. Notes 7.470 7/31/2002 3.0 1/22/2002 Kmart, Corp. Notes 7.470 7/31/2002 3.0 1/22/2002 Kmart, Corp. Notes 8.250 11/21/2006 2.0 1/22/2002 Kmart, Corp. Notes 7.760 7/1/2002 2.0 1/22/2002 Kmart, Corp. Notes 7.750 7/1/2002 2.0 1/22/2002 Kmart, Corp. Notes 7.790 7/8/2004 2.0 1/22/2002 Kmart, Corp. Notes 7.910 12/30/2003 1.5 1/22/2002 Kmart, Corp. Notes 7.910 12/30/2003 1.5 1/22/2002	· •					
Kmart, Corp. Notes 8.180 11/24/2003 4.0 1/22/2002 Kmart, Corp. Notes 7.760 7/22/202 3.0 1/22/2002 Kmart, Corp. Notes 7.500 7/24/2002 3.0 1/22/2002 Kmart, Corp. Notes 7.470 7/31/2002 3.0 1/22/2002 Kmart, Corp. Notes 8.250 11/21/2006 2.0 1/22/2002 Kmart, Corp. Notes 7.760 7/1/2002 2.0 1/22/2002 Kmart, Corp. Notes 7.750 7/1/2002 2.0 1/22/2002 Kmart, Corp. Notes 7.750 7/1/2002 2.0 1/22/2002 Kmart, Corp. Notes 7.750 7/8/2004 2.0 1/22/2002 Kmart, Corp. Notes 7.90 7/30/2003 1.5 1/22/2002 Kmart, Corp. Notes 7.910 12/30/2003 1.5 1/22/2002 Kmart, Corp. Notes 8.330 11/29/2016 1.0 1/22/2002 <t< td=""><td>•</td><td></td><td></td><td></td><td></td><td></td></t<>	•					
Kmart, Corp. Notes 7.760 7/2/2002 3.0 1/22/2002 Kmart, Corp. Notes 7.500 7/24/2002 3.0 1/22/2002 Kmart, Corp. Notes 7.470 7/31/2002 3.0 1/22/2002 Kmart, Corp. Notes 8.250 11/21/2006 2.0 1/22/2002 Kmart, Corp. Notes 7.760 7/1/2002 2.0 1/22/2002 Kmart, Corp. Notes 7.750 7/1/2002 2.0 1/22/2002 Kmart, Corp. Notes 7.790 7/8/2004 2.0 1/22/2002 Kmart, Corp. Notes 7.390 7/30/2003 2.0 1/22/2002 Kmart, Corp. Notes 8.260 11/20/2006 1.5 1/22/2002 Kmart, Corp. Notes 12.550 7/1/2010 1.3 1/22/2002 Kmart, Corp. Notes 8.930 11/29/2016 1.0 1/22/2002 Kmart, Corp. Notes 7.750 7/8/2003 1.0 1/22/2002 <t< td=""><td>_</td><td></td><td></td><td></td><td></td><td></td></t<>	_					
Kmart, Corp. Notes 7.500 7/24/2002 3.0 1/22/2002 Kmart, Corp. Notes 7.470 7/31/2002 3.0 1/22/2002 Kmart, Corp. Notes 8.250 11/21/2006 2.0 1/22/2002 Kmart, Corp. Notes 7.760 7/1/2002 2.0 1/22/2002 Kmart, Corp. Notes 7.750 7/1/2002 2.0 1/22/2002 Kmart, Corp. Notes 7.790 7/8/2004 2.0 1/22/2002 Kmart, Corp. Notes 7.390 7/30/2003 2.0 1/22/2002 Kmart, Corp. Notes 7.910 12/30/2003 1.5 1/22/2002 Kmart, Corp. Notes 7.910 12/30/2003 1.5 1/22/2002 Kmart, Corp. Notes 8.300 11/29/2016 1.5 1/22/2002 Kmart, Corp. Notes 8.930 11/29/2016 1.0 1/22/2002 Kmart, Corp. Notes 7.500 7/1/2002 1.0 1/22/2002	· -					
Kmart, Corp. Notes 7.470 7/31/2002 3.0 1/22/2002 Kmart, Corp. Notes 8.250 11/21/2006 2.0 1/22/2002 Kmart, Corp. Notes 7.760 7/1/2002 2.0 1/22/2002 Kmart, Corp. Notes 7.790 7/1/2002 2.0 1/22/2002 Kmart, Corp. Notes 7.790 7/8/2004 2.0 1/22/2002 Kmart, Corp. Notes 7.390 7/30/2003 2.0 1/22/2002 Kmart, Corp. Notes 7.390 7/30/2003 2.0 1/22/2002 Kmart, Corp. Notes 7.910 12/30/2003 1.5 1/22/2002 Kmart, Corp. Notes 7.910 12/30/2003 1.5 1/22/2002 Kmart, Corp. Notes 8.930 11/29/2016 1.0 1/22/2002 Kmart, Corp. Notes 7.500 7/18/2003 1.0 1/22/2002 Kmart, Corp. Notes 7.500 7/18/2002 1.0 1/22/2002	· -					
Kmart, Corp. Notes 8.250 11/21/2006 2.0 1/22/2002 Kmart, Corp. Notes 7.760 7/1/2002 2.0 1/22/2002 Kmart, Corp. Notes 7.750 7/1/2002 2.0 1/22/2002 Kmart, Corp. Notes 7.790 7/8/2004 2.0 1/22/2002 Kmart, Corp. Notes 7.990 7/8/2003 2.0 1/22/2002 Kmart, Corp. Notes 7.390 7/30/2003 2.0 1/22/2002 Kmart, Corp. Notes 8.260 11/20/2006 1.5 1/22/2002 Kmart, Corp. Notes 7.910 12/30/2003 1.5 1/22/2002 Kmart, Corp. Notes 12.550 7/1/2010 1.3 1/22/2002 Kmart, Corp. Notes 8.930 11/29/2016 1.0 1/22/2002 Kmart, Corp. Notes 7.500 7/16/2002 1.0 1/22/2002 Kmart, Corp. Notes 7.490 7/29/2002 1.0 1/22/2002	· · · · ·					
Kmart, Corp. Notes 7.760 7/1/2002 2.0 1/22/2002 Kmart, Corp. Notes 7.750 7/1/2002 2.0 1/22/2002 Kmart, Corp. Notes 7.790 7/8/2004 2.0 1/22/2002 Kmart, Corp. Notes 7.390 7/30/2003 2.0 1/22/2002 Kmart, Corp. Notes 8.260 11/20/2006 1.5 1/22/2002 Kmart, Corp. Notes 7.910 12/30/2003 1.5 1/22/2002 Kmart, Corp. Notes 12.550 7/1/2010 1.3 1/22/2002 Kmart, Corp. Notes 8.930 11/29/2016 1.0 1/22/2002 Kmart, Corp. Notes 7.750 7/8/2003 1.0 1/22/2002 Kmart, Corp. Notes 7.500 7/16/2002 1.0 1/22/2002 Kmart, Corp. Notes 7.500 7/16/2002 1.0 1/22/2002 Kmart, Corp. Notes 7.490 7/29/2002 1.0 1/22/2002 <	· •					
Kmart, Corp. Notes 7.750 7/1/2002 2.0 1/22/2002 Kmart, Corp. Notes 7.790 7/8/2004 2.0 1/22/2002 Kmart, Corp. Notes 7.390 7/30/2003 2.0 1/22/2002 Kmart, Corp. Notes 8.260 11/20/2006 1.5 1/22/2002 Kmart, Corp. Notes 7.910 12/30/2003 1.5 1/22/2002 Kmart, Corp. Notes 12.550 7/1/2010 1.3 1/22/2002 Kmart, Corp. Notes 8.930 11/29/2016 1.0 1/22/2002 Kmart, Corp. Notes 7.750 7/8/2003 1.0 1/22/2002 Kmart, Corp. Notes 7.500 7/16/2002 1.0 1/22/2002 Kmart, Corp. Notes 7.500 7/16/2002 1.0 1/22/2002 Kmart, Corp. Notes 7.490 7/29/2002 1.0 1/22/2002 Kmology Holdings Senior Discount Notes 8.125 6/1/2009 450.0 5/23/200						
Kmart, Corp. Notes 7.790 7/8/2004 2.0 1/22/2002 Kmart, Corp. Notes 7.390 7/30/2003 2.0 1/22/2002 Kmart, Corp. Notes 8.260 11/20/2006 1.5 1/22/2002 Kmart, Corp. Notes 7.910 12/30/2003 1.5 1/22/2002 Kmart, Corp. Notes 12.550 7/1/2010 1.3 1/22/2002 Kmart, Corp. Notes 8.930 11/29/2016 1.0 1/22/2002 Kmart, Corp. Notes 7.750 7/8/2003 1.0 1/22/2002 Kmart, Corp. Notes 7.500 7/16/2002 1.0 1/22/2002 Kmart, Corp. Notes 7.500 7/16/2002 1.0 1/22/2002 Kmart, Corp. Notes 7.490 7/29/2002 1.0 1/22/2002 Kmart, Corp. Notes 7.490 7/29/2002 1.0 1/22/2002 Knology Holdings Senior Discount Notes 8.125 6/1/2009 450.0 5/23/20	*					
Kmart, Corp. Notes 7.390 7/30/2003 2.0 1/22/2002 Kmart, Corp. Notes 8.260 11/20/2006 1.5 1/22/2002 Kmart, Corp. Notes 7.910 12/30/2003 1.5 1/22/2002 Kmart, Corp. Notes 12.550 7/1/2010 1.3 1/22/2002 Kmart, Corp. Notes 8.930 11/29/2016 1.0 1/22/2002 Kmart, Corp. Notes 7.750 7/8/2003 1.0 1/22/2002 Kmart, Corp. Notes 7.500 7/16/2002 1.0 1/22/2002 Kmart, Corp. Notes 7.490 7/29/2002 1.0 1/22/2002 Knology Holdings Senior Notes 8.125 6/1/2009 450.0 5/23/2002	· -					
Kmart, Corp. Notes 8.260 11/20/2006 1.5 1/22/2002 Kmart, Corp. Notes 7.910 12/30/2003 1.5 1/22/2002 Kmart, Corp. Notes 12.550 7/1/2010 1.3 1/22/2002 Kmart, Corp. Notes 8.930 11/29/2016 1.0 1/22/2002 Kmart, Corp. Notes 7.750 7/8/2003 1.0 1/22/2002 Kmart, Corp. Notes 7.500 7/16/2002 1.0 1/22/2002 Kmart, Corp. Notes 7.490 7/29/2002 1.0 1/22/2002 Kmart, Corp. Notes 7.490 7/29/2002 1.0 1/22/2002 Kmology Holdings Senior Discount Notes 11.875 10/15/2007 379.9 9/19/2002 KPN Qwest Senior Notes 8.125 6/1/2009 450.0 5/23/2002 Logix Communications Enterprises, Inc. Senior Notes 12.250 6/15/2008 86.9 2/28/2002	· -					
Kmart, Corp. Notes 7.910 12/30/2003 1.5 1/22/2002 Kmart, Corp. Notes 12.550 7/1/2010 1.3 1/22/2002 Kmart, Corp. Notes 8.930 11/29/2016 1.0 1/22/2002 Kmart, Corp. Notes 7.750 7/8/2003 1.0 1/22/2002 Kmart, Corp. Notes 7.500 7/16/2002 1.0 1/22/2002 Kmart, Corp. Notes 7.490 7/29/2002 1.0 1/22/2002 Knology Holdings Senior Discount Notes 11.875 10/15/2007 37.9 9/19/2002 KPN Qwest Senior Notes 8.125 6/1/2009 45.0 5/23/2002 Logix Communications Enterprises, Inc. Senior Notes 12.250 6/15/2008 86.9 2/28/2002	· -					
Kmart, Corp. Notes 12.550 7/1/2010 1.3 1/22/2002 Kmart, Corp. Notes 8.930 11/29/2016 1.0 1/22/2002 Kmart, Corp. Notes 7.750 7/8/2003 1.0 1/22/2002 Kmart, Corp. Notes 7.500 7/16/2002 1.0 1/22/2002 Kmart, Corp. Notes 7.490 7/29/2002 1.0 1/22/2002 Knology Holdings Senior Discount Notes 11.875 10/15/2007 379.9 9/19/2002 KPN Qwest Senior Notes 8.125 6/1/2009 450.0 5/23/2002 Logix Communications Enterprises, Inc. Senior Notes 12.250 6/15/2008 86.9 2/28/2002	· -					
Kmart, Corp. Notes 8.930 11/29/2016 1.0 1/22/2002 Kmart, Corp. Notes 7.750 7/8/2003 1.0 1/22/2002 Kmart, Corp. Notes 7.500 7/16/2002 1.0 1/22/2002 Kmart, Corp. Notes 7.490 7/29/2002 1.0 1/22/2002 Knology Holdings Senior Discount Notes 11.875 10/15/2007 379.9 9/19/2002 KPN Qwest Senior Notes 8.125 6/1/2009 450.0 5/23/2002 Logix Communications Enterprises, Inc. Senior Notes 12.250 6/15/2008 86.9 2/28/2002	· -					
Kmart, Corp. Notes 7.750 7/8/2003 1.0 1/22/2002 Kmart, Corp. Notes 7.500 7/16/2002 1.0 1/22/2002 Kmart, Corp. Notes 7.490 7/29/2002 1.0 1/22/2002 Knology Holdings Senior Discount Notes 11.875 10/15/2007 379.9 9/19/2002 KPN Qwest Senior Notes 8.125 6/1/2009 450.0 5/23/2002 Logix Communications Enterprises, Inc. Senior Notes 12.250 6/15/2008 86.9 2/28/2002						
Kmart, Corp. Notes 7.500 7/16/2002 1.0 1/22/2002 Kmart, Corp. Notes 7.490 7/29/2002 1.0 1/22/2002 Knology Holdings Senior Discount Notes 11.875 10/15/2007 379.9 9/19/2002 KPN Qwest Senior Notes 8.125 6/1/2009 450.0 5/23/2002 Logix Communications Enterprises, Inc. Senior Notes 12.250 6/15/2008 86.9 2/28/2002						
Kmart, Corp. Notes 7.490 7/29/2002 1.0 1/22/2002 Knology Holdings Senior Discount Notes 11.875 10/15/2007 379.9 9/19/2002 KPN Qwest Senior Notes 8.125 6/1/2009 450.0 5/23/2002 Logix Communications Enterprises, Inc. Senior Notes 12.250 6/15/2008 86.9 2/28/2002	· •					
Knology Holdings Senior Discount Notes 11.875 10/15/2007 379.9 9/19/2002 KPN Qwest Senior Notes 8.125 6/1/2009 450.0 5/23/2002 Logix Communications Enterprises, Inc. Senior Notes 12.250 6/15/2008 86.9 2/28/2002						
KPN Qwest Senior Notes 8.125 6/1/2009 450.0 5/23/2002 Logix Communications Enterprises, Inc. Senior Notes 12.250 6/15/2008 86.9 2/28/2002	· -					
Logix Communications Enterprises, Inc. Senior Notes 12.250 6/15/2008 86.9 2/28/2002						
	_					
Mattress Discounters Corp. Senior unsecured notes 12.625 7/15/2007 140.0 7/15/2002	•					
	Mattress Discounters Corp.	Senior unsecured notes	12.625	7/15/2007	140.0	7/15/2002

	2002 DEFAULTED CORPORATE STRAIG	СИТ ПЕВТ		Outstanding	
•	2002 DETROETED CORTORATE STRAIG	Coupon	Maturity	Amount	Default
Company	Bond Issue	(%)	Date	(\$ MM)	Date
Metromedia International	Senior Discount Notes	10.500	9/30/2007	210.6	9/30/2002
Millenium Seacarriers, Inc.	Guaranteed Senior Notes	12.000	7/15/2005	100.0	1/15/2002
Mpower Holding, Corp.	Senior Notes	13.000	4/1/2010	380.6	4/8/2002
Mpower Holding, Corp.	Senior Notes	13.000	10/1/2004	56.1	4/8/2002
National Steel Corp.	1st. Mortgage	9.875	3/1/2009	300.0	3/6/2002
National Steel Corp.	1st. Mortgage	8.375	8/1/2006	64.5	3/6/2002
Neon Communications, Inc.	Senior Notes	12.750	8/15/2008	180.0	2/15/2002
Nextel International, Inc.	Senior Notes	12.750	8/1/2010	456.0	2/1/2002
Nextel Intl Inc	Senior Discount Notes	12.125	4/15/2008	696.8	5/24/2002
Nextel Intl Inc	Senior Discount Notes	12.125	4/15/2008	0.3	5/24/2002
Nextel Intl Inc	Senior Discount Notes	12.125	4/15/2008	0.3	5/24/2002
Nextel Intl Inc	Senior Discount Notes	12.125	4/15/2008	0.3	5/24/2002
NRG Energy Inc.	Senior unsecured notes	8.250	9/15/2010	350.0	9/15/2002
NRG Energy Inc NRG South Central Generating LLC	Senior secured bonds series A	8.962	3/15/2016	450.8	9/15/2002
NRG Energy Inc NRG South Central Generating LLC	Senior secured bonds series B	9.479	9/15/2024	300.0	9/15/2002
NTL Inc / Diamond Cable Communications PLC	Senior unsecured discount notes	11.750	12/15/2005	518.6	4/1/2002
NTL Inc / Diamond Cable Communications PLC	Senior unsecured discount notes	10.750	2/15/2007	404.4	4/1/2002
NTL Inc / Diamond Cable Communications PLC	Senior unsecured discount notes	13.250	9/30/2004	267.5	4/1/2002
NTL Inc / Diamond Cable Communications PLC	Senior unsecured notes	9.125	2/1/2008	109.9	4/1/2002
NTL, Inc.	Senior Notes	9.750	4/1/2008	1299.0	4/1/2002
NTL, Inc.	Senior Notes	11.500	2/1/2006	1050.0	4/1/2002
NTL, Inc.	Senior Notes	11.500	10/1/2008	625.0	4/1/2002
NTL, Inc.	Senior Notes	11.875	10/1/2010	500.0	4/1/2002
NTL, Inc.	Senior Notes	12.375	10/1/2008	450.0	4/1/2002
NTL, Inc.	Senior Notes	10.000	2/15/2007	400.0	4/1/2002
NTL, Inc. / Intl Cable Tel	Senior Notes	12.750	4/15/2005	277.8	4/1/2002
Olympus Communications/ Adelphia Comm	Senior Notes	10.625	11/15/2006	200.0	5/15/2002
Orius, Corp.	Guaranteed Senior Notes	12.750	2/1/2010	150.0	2/1/2002
Panaco Inc,	Senior Notes	10.625	10/1/2004	99.5	7/16/2002
Pentacon, Inc	Guaranteed Senior Notes	12.250	4/1/2009	100.0	4/1/2002
Pinnacle Holdings	Senior Discount Notes	10.000	3/15/2008	315.4	5/21/2002
Polymer Group, Inc.	Guaranteed Senior Notes	9.000	7/1/2007	400.0	1/2/2002
Polymer Group, Inc.	Guaranteed Senior Notes	8.750	3/1/2008	200.0	1/2/2002
Pueblo Xtra International Inc.	Senior unsecured notes	9.500	8/1/2003	121.9	8/1/2002
Pueblo Xtra International Inc.	Senior unsecured notes series B	9.500	8/1/2003	55.4	8/1/2002
SF Holdings Group Inc.	Senior secured notes	12.75%	3/15/2008	144.0	3/1/2002
Simonds Industries, Inc.	Guaranteed Senior Notes	10.250	7/1/2008	100.0	1/1/2002
Spectrasite Holdings	Senior Discount Notes	12.000	7/15/2008	200.0	9/15/2002
Talton Holdings	Senior unsecured notes	11.000	6/30/2007	115.0	7/1/2002
Teleglobe Holdings(US) Corp	Guaranteed Senior Notes	7.200	7/20/2009	600.0	5/15/2002
Teleglobe Holdings(US) Corp	Guaranteed Senior Notes	7.700	7/20/2029	400.0	5/15/2002
Tri-Union	Company Guarantee	12.500	6/1/2006	110.0	6/1/2002
Tri-Union	Company Guarantee	12.500	6/1/2006	110.0	6/1/2002
Tri-Union	Company Guarantee	12.500	6/1/2006	110.0	6/1/2002
United Intl Holdings, Inc.	Senior Discount Notes	10.750	2/15/2008	1375.0	2/1/2002
United Intl Holdings, Inc.	Senior Notes	10.750	8/1/2009	800.0	2/1/2002
United Intl Holdings, Inc.	Senior Notes	11.250	2/1/2010	600.0	2/1/2002
United Intl Holdings, Inc.	Senior Notes Senior Notes	11.500	2/1/2010	300.0	2/1/2002
United Pan-Europe Communications NV 0/12.5s '09	Delitor Troces	12.5	8/1/2009	735.0	2/1/2002
United Pan-Europe Communications NV 0/12.5s 09		13.375	8/1/2009	478.0	2/1/2002
Cineca I an Europe Communications IV 0/13/5/58 09		13.373	0/1/4007	7/0.0	41 11 4004

	2002 DEEATH TED CODDODATE STD	FAULTED CORPORATE STRAIGHT DEBT			
	2002 DEFAULTED CONFORATE STR	Coupon	Maturity	Amount	Default
Company	Bond Issue	(%)	Date	(\$ MM)	Date
United Pan-Europe Communications NV 0/13.75s '10		13.75	2/1/2010	1000.0	2/1/2002
US Airways Group Inc ETC Repackaging Trust, Se	eries 1 Equipment trust certificates series	NA	7/18/2010	14.3	8/11/2002
US Airways Group Inc ETC Repackaging Trust, So	eries 1 Equipment trust certificates series C	9.503	7/18/2010	6.6	8/11/2002
US Airways Group Inc Piedmont Aviation Inc.	Equipment trust certificates series ABC	12.000	7/15/2010	19.7	7/15/2002
US Airways Group Inc US Airways Inc.	Equipment trust certificates series 1989 A	9.330	1/1/2006	168.8	8/11/2002
US Airways Group Inc US Airways Inc.	Equipment trust certificates series 1987 E	10.450	1/15/2011	10.9	8/11/2002
US Airways Group Inc US Airways Inc.	Equipment trust certificates series 1987 C	10.450	1/15/2011	10.8	8/11/2002
US Airways Group Inc US Airways Inc.	Equipment trust certificates series 1987 A	10.450	1/15/2011	10.8	8/11/2002
US Airways Group Inc US Airways Inc.	Equipment trust certificates series 1987 F	10.450	1/15/2011	10.8	8/11/2002
US Airways Group Inc US Airways Inc.	Equipment trust certificates series 1987 D	10.450	1/15/2011	10.7	8/11/2002
US Airways Group Inc US Airways Inc.	Equipment trust certificates series 1987 B	10.450	1/15/2011	10.0	8/11/2002
US Airways Group Inc US Airways Inc.	Equipment trust certificates series E - L	10.900	1/1/2010	9.4	8/11/2002
US Airways Group Inc US Airways Inc.	Equipment trust certificates series 1988 A - D	10.050	7/15/2010	7.8	8/11/2002
Velocita Corp/PF Net Communications Limited	Senior Notes	13.750	5/15/2010	168.4	7/20/2002
Velocita Corp/PF Net Communications Limited	Senior Notes	13.750	5/15/2010	56.6	7/20/2002
Verado Holdings, Inc.	Senior Discount Notes	13.000	4/15/2008	364.5	2/15/2002
Viasystems Group Inc.	Senior subordinated notes	9.750	6/1/2007	400.0	6/1/2002
Viasystems Group Inc.	Senior subordinated notes series B	9.750	6/1/2007	100.0	6/1/2002
Weirton Steel, Corp.	Senior Notes	11.375	7/1/2004	125.0	1/2/2002
Williams Communications Group, Inc.	Senior Notes	10.875	10/1/2009	1500.0	4/22/2002
Williams Communications Group, Inc.	Senior Notes	11.700	8/1/2008	575.0	4/22/2002
Williams Communications Group, Inc.	Senior Notes	10.700	10/1/2007	500.0	4/22/2002
Williams Communications Group, Inc.	Senior Notes	11.875	8/1/2010	419.9	4/22/2002
Williams Communications Group, Inc.	Senior Notes	11.875	8/1/2010	5.1	4/22/2002
Windsor Woodmont Black Hawk Resort Corp.	Senior secured first mortgage notes	13.000	3/15/2005	100.0	9/15/2002
WKI Holdings	Senior Subordinated Notes	9.625	5/1/2008	200.0	5/1/2002
WorldCom	Bonds	8.250	5/15/1931	4600.0	7/21/2002
WorldCom	Notes	7.500	5/15/2011	4000.0	7/21/2002
WorldCom	Senior Notes	6.400	8/15/2005	2250.0	7/21/2002
WorldCom	Notes	6.950	8/15/2028	1750.0	7/21/2002
WorldCom	Notes	6.500	5/15/2004	1500.0	7/21/2002
WorldCom	Notes	8.000	5/15/2006	1250.0	7/21/2002
WorldCom	Notes	8.250	5/15/2010	1250.0	7/21/2002
WorldCom	Notes	6.750	5/15/2008	1250.0	7/21/2002
WorldCom	Senior Notes	7.750	4/1/2007	1100.0	7/21/2002
WorldCom	Notes	7.875	5/15/2003	1000.0	7/21/2002
WorldCom	Notes	7.375	1/15/2003	1000.0	7/21/2002
WorldCom	Notes	7.375	1/15/2006	1000.0	7/21/2002
WorldCom	Senior Notes	7.550	4/1/2004	600.0	7/21/2002
WorldCom	Senior Notes	6.250	8/15/2003	600.0	7/21/2002
WorldCom	Debentures	7.125	6/15/2027	500.0	7/21/2002
WorldCom	Senior Notes	6.500	4/15/2010	500.0	7/21/2002
WorldCom	Senior Notes	7.250	5/15/2008	500.0	7/21/2002
WorldCom	Senior Notes	7.750	4/1/2027	300.0	7/21/2002
WorldCom	Debentures	7.750	3/15/2024	240.0	7/21/2002
WorldCom/Brooks Fiber	Senior Notes	10.000	6/1/2007	9.0	7/21/2002
WorldCom/Intermedia	Senior Discount Notes	11.250	7/15/2007	319.9	7/21/2002
WorldCom/Intermedia	Senior Discount Notes	11.250	7/15/2007	319.9	7/21/2002
WorldCom/Intermedia	Senior Discount Notes	11.250	7/15/2007	319.9	7/21/2002
WorldCom/Intermedia	Senior Sub Notes	12.250	3/1/2009	246.2	7/21/2002
WorldCom/Intermedia	Senior Notes	8.600	6/1/2008	198.6	7/21/2002
WorldCom/Intermedia	Senior Notes	8.500	1/15/2008	123.9	7/21/2002
WorldCom/Intermedia	Senior Notes	9.500	3/1/2009	122.6	7/21/2002
WorldCom/Intermedia	Senior Notes	8.875	11/1/2007	116.8	7/21/2002

2002 DEFAULTED CODDODATE STR		E STRAICHT DERT		Outstanding		
	2002 DEFAULTED CORPORAT	Coupon	Maturity	Amount	Default	
Company	Bond Issue	(%)	Date	(\$ MM)	Date	
WorldCom/MCI	Debentures	7.750	3/23/2025	450.0	7/21/2002	
WorldCom/MCI	Debentures	7.500	8/20/2004	400.0	7/21/2002	
WorldCom/MCI	Senior Notes	6.950	8/15/2006	300.0	7/21/2002	
WorldCom/MCI	Debentures	8.250	1/20/2023	200.0	7/21/2002	
York Research Corp	Senior Secured Notes	12.000	10/30/2007	150.0	6/7/2002	
Ziff Davis Media	Company Guarantee	12.000	7/15/2010	250.0	7/15/2002	

Less: a Outstanding Amounts in Grace Period

-388.0

Total	83,086.1
Total Number of Issues	288
Total Number of Companies	92

 $[\]ast$ Coupon is in grace period.

APPENDIX B

QUARTERLY DEFAULT RATE COMPARISON: ALTMAN/SBC VS. MOODY'S HIGH YIELD DEBT MARKET 1990 - 2002 Q3

		PAR VALUE DEB	EBT DEFAULTEI	QUARTERLY	LTMAN/NYU-S(MOODY'S
		OUTSTANDING		DEFAULT	12M MOVING	12M MOVING
QUAR	TER	(\$BILLIONS)	(\$BILLIONS)	RATES (%)	AVERAGE	AVERAGE
		****	****			
1990	1Q	\$185.00	\$4.16	2.25%		6.51%
	2Q	\$185.00	2.51	1.36%		7.93%
	3Q	\$181.00	6.01	3.32%		8.99%
	4Q	\$181.00	<u>5.67</u>	3.13%	10.14%	9.74%
			\$18.35			
1001	10	¢182.00	\$9.74	4.800/	12 679/	12 200/
1991	1Q	\$182.00	\$8.74	4.80%	12.67%	12.28%
	2Q	\$182.00	2.75	1.51%	12.73%	13.00%
	3Q	\$183.00	5.01	2.74%	12.18%	11.97%
	4Q	\$183.00	2.36	1.29%	10.31%	10.42%
			\$18.86			
1992	1Q	\$183.20	\$3.33	1.82%	7.35%	7.76%
	2Q	151.10	1.26	0.83%	6.52%	6.19%
	3Q	163.00	0.37	0.23%	4.84%	5.58%
	4Q	151.89	0.59	0.39%	3.40%	5.16%
	74	101.09	\$5.55	0.55 / 0	3.40 / 0	5.10 / 0
			φ3.33			
1993	1Q	\$193.23	\$0.38	0.20%	1.71%	4.98%
	2Q	193.23	1.33	0.69%	1.39%	4.59%
	3Q	206.91	0.05	0.03%	1.22%	4.23%
	4Q	190.42	0.52	0.27%	1.10%	3.84%
	٠,٧	2900.2	\$2.29	0.27,0	111070	2.0170
			φ 2.2 3			
1994	1Q	\$232.60	\$0.67	0.29%	1.35%	3.14%
	2Q	230.00	0.16	0.07%	0.60%	2.02%
	3Q	235.00	0.41	0.17%	0.76%	2.33%
	4Q	235.00	<u>2.18</u>	0.93%	1.45%	2.07%
			\$3.42			
1995	1Q	\$240.00	\$0.17	0.07%	1.24%	1.40%
	2Q	240.00	1.68	0.70%	1.85%	2.39%
	3Q	240.00	0.98	0.41%	2.09%	2.70%
	4Q	240.00	<u>1.72</u>	0.72%	1.90%	3.65%
			\$4.55			
1996	1Q	\$255.00	\$0.44	0.17%	2.01%	3.80%
	2Q	\$255.00	\$0.89	0.35%	1.58%	3.08%
	3Q	\$271.00	\$0.41	0.15%	1.36%	2.29%
	4Q	\$271.00	<u>\$1.59</u>	0.59%	1.23%	1.93%
			\$3.34			
1997	1Q	\$296.00	\$1.85	0.63%	1.75%	1.85%
1991						
	2Q	\$318.40	\$0.60	0.19%	1.51%	1.89%
	3Q	\$335.40 \$335.40	\$1.48	0.44%	1.74%	2.40%
	4Q	\$335.40	<u>\$0.27</u> \$4.20	0.08%	1.25%	2.17%
			φ 4.2 U			
1998	1Q	\$379.00	\$2.37	0.63%	1.41%	2.66%
	2Q	\$425.70	\$1.22	0.29%	1.41%	2.99%
	3Q	\$465.50	\$1.62	0.35%	1.29%	2.75%
	4Q	\$481.60	\$2.26	0.47%	1.60%	3.81%
	•		\$7.46			

1999	1Q	\$515.00	\$4.76	0.92%	2.05%	3.87%
	2Q	\$537.20	\$8.42	1.57%	3.31%	5.12%
	3Q	\$567.40	\$5.24	0.92%	3.85%	5.91%
	4Q	\$580.00	<u>\$5.11</u>	0.88%	4.15%	5.77%
			\$23.53			
2000	1Q	\$584.00	\$6.06	1.04%	4.28%	5.69%
	2Q	\$595.60	\$9.97	1.67%	4.52%	5.52%
	3Q	\$597.50	\$4.32	0.72%	4.27%	5.23%
	4Q	\$608.15	<u>\$9.95</u>	1.64%	5.07%	5.65%
			\$30.29			
2001	1Q	\$613.20	\$18.07	2.95%	6.96%	7.42%
	2Q	\$648.60	\$12.82	1.98%	7.37%	7.92%
	3Q	\$649.00	\$14.65	2.26%	8.56%	9.17%
	4Q	\$647.70	<u>\$18.07</u>	2.79%	9.80%	10.19%
			\$63.61			
2002	1Q	\$669.00	\$18.54	2.77%	9.89%	10.35%
	2Q	\$674.00	\$27.07	4.02%	11.71%	10.28%
	3Q	\$757.00	<u>\$37.48</u>	4.95%	15.01%	9.23%
			\$83.09			

 $Source: Altman\ (1990 - 2002), Salomon\ Smith\ Barney\ and\ Moody's\ (New\ York).$

APPENDIX C

Chapter 11 filings in 2002 (YTD) List by liability size - liabilities greater than \$100 million

WORLDCOM INC.	Jul-02	\$ 45,984.00
ADELPHIA COMMUNIATIONS CORP.	Jun-02	\$ 17,349.10
GLOBAL CROSSING, LTD.	Jan-02	\$ 14,639.00
NTL, INC.	May-02	\$ 14,134.00
US AIRWAYS GROUP	Aug-02	\$ 10,640.00
KMART	Jan-02	\$ 10,263.00
WILLIAMS COMMUNICATIONS GROUP, INC.	Apr-02	\$ 7,153.80
XO COMMUNICATIONS, INC.	Jun-02	\$ 5,851.06
MCLEOD USA, INC.	Jan-02	\$ 4,419.20
BUDGET GROUP	Aug-02	\$ 4,333.61
METROMEDIA FIBER NETWORK,INC	May-02	\$ 4,007.00
GLOBALSTAR L.P.	Feb-02	\$ 3,328.40
KAISER ALUMINUM, CORP.	Feb-02	\$ 3,129.40
FLAG TELECOM HOLDINGS, LTD.	Apr-02	\$ 3,046.74
COVANTA ENERGY, CORP.	Apr-02	\$ 3,031.40
NEXTEL INTERNATIONAL Inc.	May-02	\$ 3,000.00
AEI RESOURCES, INC.	Feb-02	\$ 2,746.20
EXIDE TECHNOLOGIES, INC.	Apr-02	\$ 2,524.20
FARMLAND INDUSTIES	May-02	\$ 2,351.50
CENTURY COMMUNICATIONS CORP	Jun-02	\$ 2,229.60
NATIONAL STEEL CORP.	Mar-02	\$ 2,118.90
DADE BEHRING HOLDINGS INC	Aug-02	\$ 1,808.60
ADELPHIA BUSINESS SOLUTIONS, INC.	Mar-02	\$ 1,654.30
IMPSAT FIBER NETWORKS, INC.	Jun-02	\$ 1,216.00
IT GROUP, INC.	Jan-02	\$ 1,086.55
WKI HOLDING COMPANY, INC	May-02	\$ 1,002.35
PINNACLE HOLDINGS	May-02	\$ 950.60
METROCALL	Jun-02	\$ 936.98
STOCKWALK GROUP, INC.	Feb-02	\$ 903.48
FORMICA, CORP.	Mar-02	\$ 816.50
OXFORD AUTOMOTIVE, INC.	Jan-02	\$ 771.32
FRONTLINE CAPITAL GROUP	Jun-02	\$ 760.13
GALEY & LORD, INC.	Feb-02	\$ 755.10
CONSOLIDATED FREIGHTWAYS CORPORATION	Sep-02	\$ 732.50
SLI INC.	Sep-02	\$ 725.80
GLOBIX, CORP.	Mar-02	\$ 716.68
SPECIAL METALS, CORP.	Mar-02	\$ 666.83
BIRMINGHAM STEEL CORP	Jun-02	\$ 653.97
PEREGRINE SYSTEMS INC	Sep-02	\$ 614.00
MOTIENT, CORP.	Jan-02	\$ 610.10
APW LTD	May-02	\$ 587.69
ANCHOR GLASS CONTAINER, CORP.	Apr-02	\$ 578.38
GENEVA STEEL HOLDINGS	Sep-02	\$ 570.80
MPOWER HOLDING, CORP.	Apr-02	\$ 518.29
BENEDEK COMMUNICATIONS, CORP.	Mar-02	\$ 515.30
LEINER HEALTH PRODUCTS, INC.	Feb-02	\$ 497.41
KNOLOGY BROADBAND	Sep-02	\$ 454.78

KELLSTROM INDUSTRIES, INC.	Feb-02	\$	432.00
	Mar-02	\$ \$	409.60
GUILFORD MILLS, INC.	Jan-02	\$ \$	406.84
PHYCOR, INC. ZILOG, INC.	Feb-02	\$ \$	381.50
•	Jun-02		
DESA HOLDINGS CORP		\$ \$	360.90
DIVA SYSTEMS	May-02		337.86
PRANDIUM, INC	May-02	\$ \$	336.50
VERADO HOLDINGS, INC.	Feb-02		335.06
AMERICAN HOME PATIENT	Aug-02	\$	322.00
VELOCITA GOVE TYPERGY, BYG	Jul-02	\$	313.00
COHO ENERGY, INC.	Feb-02	\$	304.76
COMPLETEL EUROPE,NV	May-02	\$	297.70
USINTERNETWORKING, INC.	Jan-02	\$	290.96
US AGGREGATES, INC.	Mar-02	\$	289.60
CONTOUR ENERGY CO.	Jul-02	\$	272.10
KASPER ASL, LTD.	Feb-02	\$	255.15
NETWORK PLUS, CORP.	Feb-02	\$	250.91
NEON COMMUNICATIONS INC.	Jun-02	\$	245.90
ORBITAL IMAGING, CORP.	Apr-02	\$	242.69
LOGIX COMMUNICATIONS ENTERPRISES, INC.	Feb-02	\$	238.29
HARVARD INDUSTRIES, INC.	Jan-02	\$	234.34
JACOBSON STORES, INC.	Jan-02	\$	225.49
YORK RESEARCH CORP	Jun-02	\$	217.05
BIRCH TELECOM	Aug-02	\$	214.83
ARCHIBALD CANDY CORP	Jun-02	\$	212.84
PENTACON	May-02	\$	190.51
NEWCOR, INC.	Feb-02	\$	186.61
HCI DIRECT, INC.	Apr-02	\$	180.33
PANACO INC.	Jul-02	\$	170.25
INTERNATIONAL FIBERCOM, INC.	Feb-02	\$	168.90
PROVELL, INC	May-02	\$	161.51
FLORSHEIM GROUP, INC.	Mar-02	\$	156.77
INTERLIANT	Aug-02	\$	145.70
PRESIDENT CASINOS, INC.	Jun-02	\$	141.66
ICH CORP.	Feb-02	\$	136.75
QUESTRON TECHNOLOGY, INC.	Feb-02	\$	131.03
NEW POWER HOLDINGS, INC.	Jun-02	\$	116.60
EARTHCARE, CO.	Apr-02	\$	104.81
NAPSTER, INC	Jun-02	\$	100.00
TELEGLOBE HOLDINGS(US) CORP.	May-02	\$	100.00
HOULHAN'S RESTAURANTS, INC. AETNA INDUSTRIES, INC.	Jan-02 Feb-02	\$ \$	100.00 100.00
ALINA INDUSTRIES, INC.	T CD-U2	Ψ	100.00

197,299.77

\$

Note: Financial Institutions are not included in this list.

Source: Authors' Compilations

APPENDIX D DEFAULTS BY INDUSTRY 2002 Q3

<u>COMPANY</u> <u>INDUSTRY</u>

AAI.Fostergrant, Inc. Wholesale Commercial Supplies

Adelphia Business Solutions, Inc.

Advanced Glassfiber Yarns LLC

Textile

Advantica Restaurant Group, Inc. Retail - Restaurants

AEI Resources, Inc. Mining

Aetna Industries, Inc.Automotive - PartsAmerican Home PatientDiagnostic equipmentAnchor Glass Container, Corp.Glass - Products

Anker Coal Group Inc. Mining

Archibald Candy, Corp. Confectionery Products

AT&T Canada Inc. Telecom

Atlantic Express Transportation Corp.

Avado Brands Inc.

Retail - Restaurants

BGF Industries

Textile Fabrics

Birch telecom

Telecomm Services

Budget Group

Auto rental and leasing

Budget Group, Inc. Services - Auto Rental & Leasing

Carrier1 International S.A. Telecomm Services
Completel Europe, NV Telecomm Services

Condor Systems Navigation, Guidance, Aeronautical Systems

Conseco Insurance

Consolidated Freightways Corp.

Contour Energy Company

Covanta Energy Corp./Ogden

Dade Behring Holdings Inc.

Road transportation

Natural Gas Transmission

Power Generation & Producer

IV fluid manufacturer / Health Care

Desa International, Inc. Heating Equipment

Diva Systems

Cable TV

Doe Run Resources, Corp.

Metal Mining

Doman Industries, Ltd.

Paper Products

Energis PLC

Telecomm Services

Evenflo, Co. Miscellaneous Manufacturer

Exide Technologies, Inc.

Electrical Storage
Flag Telecom Holdings, Ltd.

Telecomm Services
Florsheim Group, Inc.

Retailer - Footwear
Formica, Corp.

Plastic Products
Galey & Lord, Inc.

Textiles - Mills

Gaylord Container Corp. Paperboard containers & Boxes

Geneva Steel Holdings

Gentek Inc

Glasstech Holding Company

Glass - Products

Global Crossing, Ltd.

Globix Corp.

Grant Geophysical Inc

Seismic measurement

Heafner Tire Group, Inc.

Tires Manufacturer

Holley Pref Prod Miscellaneous Manufacturer

HQ Global Holdings, Inc.Operator Non-residential BuildingsHudson Respiratory Care, Inc.Surgical and Medical Instruments

Insilco Holding, Co. Electronic Components

Interliant Managed infrastructure solutions

IT Group, Inc.Waste MangementITC DeltaCom, Inc.Telecomm ServicesKaiser Aluminium, Corp.Aluminium - ProducersKasper ASL, Ltd.Textiles - ProductsKmart, Corp.Retail - Variety Stores

Knology Broadband Telecomm Services
Logix Communications Enterprises, Inc. Telecomm Services
Mattress Discounters Corp. Home furnishings

Millenium Seacarriers, Inc.Deep Sea TransportationMpower Holding, Corp.Telecomm Services

 National Steel, Corp.
 Steel - Producers

 Neon Communications, Inc.
 Telecomm Equipment

 Nextel International, Inc.
 Telecomm Services

NRG Energy
NTL, Inc.
Energy
Cable TV

Orius, Corp. Electrical Services
Panaco Oil & Natural Gas
Pentacon, Inc Wholesale Hardware

Peregrine Systems Supply Chain Management Software

Pinnacle Holdings REIT

Polymer Group, Inc.Textiles - ProductsPrandiumRetail - Restaurants

Pueblo Xtra International Inc. Food - Retail

SF Holdings Group Inc. Paperboard containers & Boxes

Sheldahl, Inc Technology - PCBs

Simonds Industries, Inc. Metalworking Machinery & Equip.

SLI Inc. Lighting Systems
Spectrasite Communication services

Taltomn Holdings Telecom

Teleglobe Holdings(US) Corp

United Intl Holdings, Inc.

US Airways Group

Airlines

Vanguard Airlines

Airlines

 Velocita
 Telecomm Services

 Verado Holdings, Inc.
 Internet Services

 Viasystems Group Inc.
 Technology - PCBs

 Weirton Steel, Corp.
 Steel - Producers

 Williams Communications Group, Inc.
 Telecomm Services

Windsor Woodmont Black Hawk Resort Corp. Casino

WKI Holdings Glass Products
WorldCom / MCI Telecomm Services

York Research Corp Power Generation & Producer

Ziff Davis Media Publishing

of Firms 92

of Communications Firms 22

Source: Author's Compilations